


INSPIRATIONS

ASTM E136 NON-COMBUSTIBLE MANTELS
MADE IN THE USA



Visit our website for more photos and information on our products and fine furniture quality finishes www.pearlmantels.com

Actual finish colors may vary from photos. © 1995-2024 Pearl Mantels Corporation®

INSPIRATIONS COLLECTION OF NON-COMBUSTIBLE MANTEL SHELVES MADE IN THE USA

What makes these mantels so special? They are (ASTM E136) non-combustible replicas of actual pieces of wood and stone formed or naturally patinaed by Mother Nature's magical beauty. Our subjects were found in rock quarries, barns and forests. Each model is completely unique to Pearl Mantels and will not be found or seen anywhere else in the market.







Heat clearances must be adhered to. Before installing, check your local building codes and manufacturer's instructions for your specific fireplace insert or stove.

METICULOUSLY HAND PAINTED, OUR REPLICAS ARE AVAILABLE IN BOTH 60" AND 72" LENGTHS, MULTIPLE STYLES AND FINISHES TO CHOOSE FROM



THE CUMBERLAND

Shown in River Rock Finish

"There's nothing as warm and welcoming as a crackling fire in an open fireplace...

NATURAL CUT STONE

NEW!

Shown in Arctic Blast Finish


... The dancing flames can lift your spirits and melt away the most stressful day in a matter of minutes. But to truly be part of the home, a fireplace must warm our hearts even when there is no fire in the grate."



Heat clearances must be adhered to. Before installing, check your local building codes and manufacturer's instructions for your specific fireplace insert or stove.

MADE IN THE USA

For use indoors or out, this ASTM E136 non-combustible mantel shelf exudes artisanal charm.



Shown in Wheat Finish

Heat clearances must be adhered to. Before installing, check your local building codes and manufacturer's instructions for your specific fireplace insert or stove.

NEW! THE TAVERN

60"L x 6"H x 8"D 110lbs. and 72"L x 6"H x 8"D 120lbs.

The hand hewn White Oak timbered beam that was the architect for our patented molding material was rescued from a Midwestern barn that no longer functioned. Storied with years of history and Mother Nature's magic, this mantel is the perfect compliment to your indoor or outdoor décor. Due to the natural imperfections captured in the reclaimed wood, the shelf will not have uniform dimensions, i.e. shelf height and depth will be marginally different across the entire mantel.

ALL MODELS SHOWN IN 72" LENGTH. THE 60" LENGTH IS MADE FROM THE SAME UNIQUE MOLD AS THE 72" AND WILL VARY SLIGHTLY IN APPEARANCE. PLEASE VISIT OUR WEBSITE WWW.PEARLMANTELS.COM



FIELDSTONE FINISH: 72" MODEL NCT-72FS AND 60" MODEL NCT-60FS



RIVER ROCK FINISH: 72" MODEL NCT-72RR AND 60" MODEL NCT-60RR



TOASTED RYE FINISH: 72" MODEL NCT-72TR AND 60" MODEL NCT-60TR



NEW! WHEAT FINISH: MODEL NCT-72W AND 60" MODEL NCT-60W

Heat clearances must be adhered to. Before installing, check your local building codes and manufacturer's instructions for your specific fireplace insert or stove.

THE NEW RIVER

60"L x 6"H x 6"D 70lbs. and 72"L x 6"H x 6"D 75lbs.

Reclaimed from the barn it once supported, this statement piece is rich with history and character. Made in the USA, the beautiful nuances created by its labor intensive past and Mother Nature have been cast and preserved by a patented molding material. Each piece is then meticulously hand painted and finished just waiting to welcome you home. Due to the natural imperfections captured in the reclaimed wood, the shelf will not have uniform dimensions, i.e. shelf height and depth will be marginally different across the entire mantel.

ALL MODELS SHOWN IN 72" LENGTH. THE 60" LENGTH IS MADE FROM THE SAME UNIQUE MOLD AS THE 72" AND WILL VARY SLIGHTLY IN APPEARANCE. PLEASE VISIT OUR WEBSITE WWW.PEARLMANTELS.COM



FIELDSTONE FINISH: 72" MODEL NCNR-72FS AND 60" MODEL NCNR-60FS



RIVER ROCK FINISH: 72" MODEL NCNR-72RR AND 60" MODEL NCNR-60RR

TOASTED RYE FINISH: 72" MODEL NCNR-72TR AND 60" MODEL NCNR-60TR



NEW! WHEAT FINISH: 72" MODEL NCNR-72W AND 60" MODEL NCNR-60W

Heat clearances must be adhered to. Before installing, check your local building codes and manufacturer's instructions for your specific fireplace insert or stove.

HAND PAINTED AND FINISHED — FOR USE INDOORS OR OUT



Shown in River Rock Finish

For use indoors or out, this ASTM E136 non-combustible mantel shelf was fashioned from a White Oak barn wood beam.

Heat clearances must be adhered to. Before installing, check your local building codes and manufacturer's instructions for your specific fireplace insert or stove.

THE CUMBERLAND NON-COMBUSTIBLE MANTEL SHELF



Shown in Toasted Rye Finish

Heat clearances must be adhered to. Before installing, check your local building codes and manufacturer's instructions for your specific fireplace insert or stove.

THE CUMBERLAND

60"L x 6"H x 8"D 110lbs. and 72"L x 6"H x 8"D 120lbs.

For use indoors or out, this live edged ASTM E136 non-combustible mantel shelf was replicated from a Pine wood beam found nestled in the woods near some old barns. Although its origin is unknown, its character is very much alive with its history. Saw marks, bark remnants, insect life, weathering and natural beauty are all meticulously captured and preserved by a patented molding material and then lovingly hand painted and finished. Made in the USA, this shelf has an 8 inch depth allowing for ample room on top for personal affects. Due to the natural imperfections captured from the reclaimed wood, the top of the mantel shelf will have natural offsets and depressions, versus a flush top, and the dimensions will vary slightly, i.e. shelf height and depth will be marginally different across the entire mantel.

> ALL MODELS SHOWN IN 72" LENGTH. THE 60" LENGTH IS MADE FROM THE SAME UNIQUE MOLD AS THE 72" AND WILL VARY SLIGHTLY IN APPEARANCE. PLEASE VISIT OUR WEBSITE WWW.PEARLMANTELS.COM



FIELDSTONE FINISH: 72" MODEL NCC-72FS AND 60" MODEL NCC-60FS



RIVER ROCK FINISH: 72" MODEL NCC-72RR AND 60" MODEL NCC-60RR




TOASTED RYE FINISH: 72" MODEL NCC-72TR AND 60" MODEL NCC-60TR



Heat clearances must be adhered to. Before installing, check your local building codes and manufacturer's instructions for your specific fireplace insert or stove.

NATURAL CUT STONE NON-COMBUSTIBLE MANTEL SHELF



NATURAL CUT STONE

60"L x 5"H x 9"D 100lbs. and 72"L x 5"H x 9"D 115lbs.

The chiseled front edge springs to life through the artistry of a meticulously hand painted finish. Made in the USA, this shelf has a 9 inch depth allowing for ample room on top for personal affects. Due to the natural imperfections captured from the Limestone, the top of the mantel shelf will have natural offsets and depressions and the dimensions will vary slightly, i.e. shelf height and depth will be marginally different across the entire mantel.

Heat clearances must be adhered to. Before installing, check your local building codes and manufacturer's instructions for your specific fireplace insert or stove.

PRECISION MOLDS CAPTURE AND PRESERVE THE BEAUTIFUL NUANCES OF MOTHER NATURE'S CREATIONS

For use indoors or out, this ASTM E136 non-combustible mantel shelf was cast from a patented molding material using a found piece of Limestone capturing, to perfection, the nuances and subtle details of this age old stone.



ALL MODELS SHOWN IN 72" LENGTH. THE 60" LENGTH IS MADE FROM THE SAME UNIQUE MOLD AS THE 72" AND WILL VARY SLIGHTLY IN APPEARANCE. PLEASE VISIT OUR WEBSITE WWW.PEARLMANTELS.COM



NEW! ARCTIC BLAST FINISH: 72" MODEL NCCS-72AB AND 60" MODEL NCCS-60AB

A LANDA A CARLAN

DUSK FINISH: 72" MODEL NCCS-72D AND 60" MODEL NCCS-60D





Heat clearances must be adhered to. Before installing, check your local building codes and manufacturer's instructions for your specific fireplace insert or stove.

Visit our website for more photos and information on our products and fine furniture quality finishes—www.pearlmantels.com Actual finish colors may vary from photos. © 1995-2024 Pearl Mantels Corporation[®]

11

6 PIECE NON-COMBUSTIBLE WALL BOARD KITS EACH WALL BOARD KIT CONTAINS 11.875 SQUARE FEET

The captured detail of each board the molds were fashioned from is truly amazing: so realistic, only a touch gives it away. Use these wall board sets around your firebox as your non-combustible material i.e., in lieu of brick, stone, marble... A very warm, cozy and fashionable upgrade! Or, think "outside of the firebox," and use them wherever your imagination takes you.

Available in 3 Finishes: Honey Roast, Tranquility and Woodland





Shown in Tranquility WB-TRANQUILITY

Heat clearances must be adhered to. Before installing, check your local building codes and manufacturer's instructions for your specific fireplace insert or stove.

3 BEAUTIFUL FINISHES TO CHOOSE FROM! There are no rules for design, create your own masterpiece



Boards may be cut with a tile saw, angle grinder, or other common masonry cutting tools. Install using a high heat safe construction adhesive or other commonly used masonry adhesives.

There are no rules for design, create your own masterpiece!

Heat clearances must be adhered to. Before installing, check your local building codes and manufacturer's instructions for your specific fireplace insert or stove.

INSPIRATIONS

PRESENTED BY



MAKERS OF FINE FURNITURE FOR YOUR HEARTH AND HOME

THESE UNIQUE AND BEAUTIFUL NON-COMBUSTIBLE MANTELS ARE ALL MADE IN THE USA AND ARE 100% EXCLUSIVE TO **PEARL MANTELS**



Visit our web site at www.pearlmantels.com to learn more about our products, watch videos, see lifestyle shots, download our brochure and much more.

> Follow us on Facebook, Pinterest and Instagram @pearlmantels




Pearl Mantels is a leading manufacturer of fine furniture quality wood and MDF mantels, shelves, adjustable mantels and shelves, and non-combustible mantels and shelves for the fireplace and the home. With over 30 mantel and shelf designs, Pearl continues to innovate and design furniture quality products to meet your needs. Copyright[©] Pearl Mantels Corporation[®]. All rights reserved.

Product lifestyle photos and drawings are for illustration only. Mantels are hand painted, actual finish colors may vary from photos.

WARNING! HEAT CLEARANCES MUST BE ADHERED TO

FOR INSTALLATION OF THIS PRODUCT; ADHERE TO YOUR LOCAL BUILDING HEAT CLEARANCE CODES AND HEAT CLEARANCES AS STATED BY THE MANUFACTURER OF YOUR SPECIFIC FIREBOX OR STOVE MODEL. FAILURE TO DO SO WILL VOID THE PRODUCT WARRANTY. ALWAYS CONSULT A PROFESSIONAL.



INSTALLATION VIDEO

