


PRODUCT OFFERING ALBANY DISTRIBUTION CENTER TOLL-FREE: 800.742.0184



WORLD-CLASS DISTRIBUTION SINCE 1921

TRUS JOIST ENGINEERED LUMBER PRODUCTS

Tirus Joist Meyerhaeuse

Joist TJI® Joists

Some depths may be special order

 $\begin{array}{l} \text{TJI}^{\circledast} \ 110 \ - \ 9\frac{1}{2}" \ \text{to} \ 14" \\ \text{TJI}^{\circledast} \ 210 \ - \ 9\frac{1}{2}" \ \text{to} \ 16" \\ \text{TJI}^{\circledast} \ 230 \ - \ 9\frac{1}{2}" \ \text{to} \ 16" \\ \text{TJI}^{\circledast} \ 360 \ - \ 11\frac{7}{8}" \ \text{to} \ 20" \\ \text{TJI}^{\circledast} \ 560 \ - \ 11\frac{7}{8}" \ \text{to} \ 20" \end{array}$

Trus Joist TimberStrand[®] LSL 1.55E

Some depths may be special order Beams

Trus Joist TimberStrand[®] LSL 1.3E

Some depths may be special order Rim Board

1¼" in depths from 9½" to 16" 1½" in depths from 9½" to 16" (no E-rating)

Headers $3\frac{1}{2}$ in depths from $4\frac{3}{8}$ to $11\frac{1}{4}$

Trus Joist TimberStrand[®] LSL Wall Framing

2x4, 2x6 (1.3E) 2x8, 2x10, 2x12 (1.5E)

TimberStrand[®] StrandGuard[™] LSL 1.3E Treated Sill Plate

11/2"x61/4", 11/2"x81/4"

Microllam LVL 2.0E Headers & Beams

 $1\frac{3}{4}$ in depths from $5\frac{1}{2}$ to 18

Trus Joist Parallam[®] PSL 2.2E Headers & Beams

3½" in depths 9½", 11%", 14", 16", 18" 5¼" in depths 9½", 11%", 14", 16", 18" 7" in depths 9½", 11%", 16", 18" 3½" in deep depths 20", 24" 5¼" in deep depths 20", 22", 24" 7" in deep depths 20", 22", 24"

Trus Joist Parallam[®] PSL 1.8E Columns

3½"x3½", 3½"x5¼", 3½"x7" 5¼"x5¼", 5¼"x7" 7"x7"

Dimensional Lumber & Studs

Green and KD Dimensional Lumber KD Studs

Engineered Wood Panels



Weyerhaeuser Edge™ T&G panels Weyerhaeuser Edge Gold™ T&G panels

Weyerhaeuser

RBS

Weyerhaeuser Radiant Barrier Sheathing Weyerhaeuser Stair Treads Sheathing

Glulam Products



Glulam beams – architectural grade Glulam columns Custom glulam products

SHEARWALLS

SIMPSON

Strong-Tie

Strong-Wall[®] SB Shearwall 12", 18" and 24" Reusable Templates

WESTERN RED CEDAR

Siding & Paneling - Bevel, Channel, T&G Clear Boards Clear Decking Clear Dimension Knotty Boards Knotty Decking Knotty Clear Dimension Knotty Rough Dimension Knotty Rough Dimension Knotty Posts & Columns Knotty Beams & Timbers Knotty Pre-primed Trim & Fascia Shakes & Shingles Fencing

PINE PRODUCTS

Pine Products



Pine Boards and Patterns T&G Profiles - 1x6 and 1x8

SOFTWARE

Forte[™] single-member sizing Javelin[®] design software Estima[™] take-off solution

INTEGRATED SERVICES

Joist placement plans Design consultation Technical support

PRODUCT OFFERING ALBANY DISTRIBUTION CENTER

SIDING & TRIM

Collins TruWood® siding and trim

JamesHardie

HardiePlank[®] Lap Siding HardieTrim[™] Boards HardiePanel[®] Vertical Siding HardieSoffit[®] Panels HardieShingle[®] Siding HardieBacker[®] Cement Board Hardie ColorPlus[®] Siding & Trim HardieTrim[™] Moulding Artisan Collection Aspyre Collection Caulk & Accessories



Tamlyn Extreme Trim

ghostwööð

Montana Ghost Wood[®] Reclaimed Wood Alternative: Bannack Brown & Silver City

OTHER DISTRIBUTED PRODUCTS

Owens Corning® Insulation



FOAMULAR® 250

Foundation Products

Construction stakes (steel) Wire mesh – rolls and mats Cut rebar Rebar Tie wire

Panel Products

ARAUCO. ACX CDX

T&G Underlayment

Housewrap



Rex BlueBond Housewrap Seaming Tape Rex Wrap Fortis 360

Decking & Outdoor Building Products



TimberTech AZEK Decking TimberTech PRO Decking TimberTech EDGE Decking TimberTech Railing TimberTech Trim TimberTech Fasteners

CONTACT US

Albany Distribution Center

2812 Old Salem Rd NE Albany, OR 97321 Toll-free: 800.742.0184

Area General Manager

Dan Rodrigues

Outside Sales

Scott Keylock Dave Mello Tom Moran

Inside Sales

Lorallan Hoy John Young Matt Close Aaron Roberts


Product Sales

David Speasl





PRODUCT OFFERING ATLANTA DISTRIBUTION CENTER TOLL-FREE: 800.282.3370



WORLD-CLASS DISTRIBUTION SINCE 1921

TRUS JOIST ENGINEERED LUMBER PRODUCTS^{TJI®} Joists



TJI[®] Joists

TimberStrand[®] LSL 1.3E Rim Board 1[/]/₈" in depths of 9[/]/₂", 11[/]/₈", 14", 16" 1[/]/₄" in depths of 16", 18"

TimberStrand[®] LSL 1.3E Headers $3\frac{1}{2}$ in depths of $4\frac{3}{8}$, $5\frac{1}{2}$, $7\frac{1}{4}$

TimberStrand[®] LSL 1.55E Beams 1¾" in depths of 11%", 14" 3½" in depths of 9½", 11%", 14", 16"

TimberStrand[®] LSL Wall Framing 2x4, 2x6 (1.3E)

2x8 (1.5E)

Microllam[®] LVL 2.0E Headers & Beams (with and without Watershed Overlay)

Parallam[®] PSL 2.0E Headers & Beams

3½" in depths of 9¼" to 18" 5¼" in depths of 9¼" to 18"

Parallam[®] Plus Treated PSL

Beams CA

3½" in depths from 9¼" to 16" 5¼" in depths from 9¼" to 16" **Columns CCA** 5¼"x5¼", 7"x7

Parallam[®] PSL 1.8E Columns

3½"x3½", 3½"x5¼", 3½"x7" 5¼"x5¼", 5¼"x7" 7"x7"

Glulams

BOOZERBEAM

Special Order Available

FRAMER SERIES[™] LUMBER (SYP) ▲ Weyerhaeuser FRAMER SERIES[®] CRAWIN

2x4 - 10', 14', 12', 16' 2x6, 2x8, 2x10, 2x12 - 10' thru 20'Precut $2x4 - 92^{5}/_{8}'', 104^{5}/_{8}'', 116^{5}/_{8}''$ Precut $2x6 - 104^{5}/_{8}'', 116^{5}/_{8}''$ Other Precut Lengths Available

HANGERS

SIMPSON

Strong-Tie

BOARDS, TIMBERS & PATTERN STOCK

SPF Lumber

#2 2x4, 2x6, 2x8 - 8' thru 20' 2x4, 2x6 - 8' thru 16' Weyerhaeuser Hy-Line 2x4, 2x6 - 8' thru 18' #3 2x4 - 10' thru 16' Precut 2x4 - 92⁵/8", 104⁵/8", 116⁵/8" Precut 2x6 - 92⁵/8", 104⁵/8", 116⁵/8" 2x6, 2x8 - 22' & 24' Hem Fir #2 Finger Jointed 2x6, 2x8 - 26', 28', 32' HF/DF #2

SYP Lumber & Boards 2x4 - 12', 14', 16' #2 2x6 - 12', 14', 16' #2 2x10, 2x12 - 10' thru 20' & 24' #2 SYP Mill Run 3/4 Mix 1x4 - 10', 12', 16' #2 SYP 1x4 - 12', 16'

Primed Boards

SWL WW KD S4S Primed Fascia 16' - 1x4", 1x6", 1x8", 1x10", 1x12" 18' - ⁵/4x4", ⁵/4x6"

Primed & Raw FJ Radiata Boards

Primed KD S4S EGFJ Pine 16' - ²¹/₃₂x4, ²¹/₃₂x6, ²¹/₃₂x8, ²¹/₅₂x10, ²¹/₃₂x12 16' - ²²/₃₂x4, ²²/₃₂x6, ²²/₃₂x8, ²²/₅₂x10, ²²/₃₂x12

White Wood Boards

T&G Edge & Center Bead WP4 Back 1x6, 12 & 16 **S4S Premium EE Boards** 1x4, 1x6- 8' thru 16' 1x8, 1x10, 1x12 - 8' thru 16' **T&G FineLine/Nickel Gap/wP4** 1x6, 1x8 12', 16'

Other Boards

#3 Ponderosa Pine S4S 1x6 - 12'

CEDAR

S1S2E Premium Knotty Green Boards 1x4, 1x6,1x8, 1x10, 1x12 8' - 16' **Appearance Knotty Rough Dimension** 2x4, 2x6, 2x8 8' - 16' 2x10, 2x12 10', 12', 14' & 16' **Premium Knotty S4S Balusters** 2x2 - 12'**S4S 1-Face Knotty Decking** 2x4 8'-16', 2x6 8'-16' **Resawn Premium Timbers**

4x4 8' - 12', 4x6 8' - 16', 4x8 8' -16', 4x12 12' & 16' 6x6 8' - 16', 6x12 12' & 16' 8x8 8' - 20', 10x10 10' - 12'

PRODUCT OFFERING ATLANTA DISTRIBUTION CENTER

CEDAR - CONT'D

Performance Knotty S4S Timbers

4x4 8' & 10' 6x6 8', 10" & 12'

WRC Shingles

18" #2 Red Perfection Shingles: Green18" Watkins #2 R&R Side Wall Shingles

KD Premium Knotty Bevel Siding 8" 8' – 16'

KD Tongue & Groove Siding 1x6 KD TG EVS@2 8' - 16'

Green Channel Knotty Siding

1x8 GRN Channel 10' - 16'

WRC Shingles

18 WRC #2, GRN PERF 4B/SQ 18 WR # Watkins Side Wall Shingle

SIDING & TRIM

James Hardie[®] Siding Products

JamesHardie

Full ColorPlus® Product Line HardiePlank® Lap Siding HardiePanel® Vertical Siding HardieShingle® Staggered Edge Caulk, Touch-up Kit & Accessories

Primed Product Line HardiePanel[®] Siding HardiePlank[®] Lap Siding HardieSoffit[®] HardieTrim[®] 1/4 Bead Porch Panel Batten Strips HardieShingle[®] HardieBacker[®] Tile Backer

ASPYRE Art Collection Shiplap Siding Square Channel Siding Bevel Channel Siding

TREATED LUMBER, COLUMNS, DECKING & ACCESSORIES

Laminated Hollow Columns 6x6 - 8', 10', 12' 8x8 - 10'

Supreme S4S C&Btr 2x4, 2x6 – 12', 16' 2x6 – 12', 16' Prodigy

Premium Decking 5/4x6 – 12', 16' (Also available in sanded face) Balusters 2x2 – 8', 12'

D&Btr S4S 1x4, 1x6, 1x8 - 12'

PANEL PRODUCTS

Sheathing $\frac{7}{16}$ " - 4x8, 4x9, 4x10 $\frac{5}{8}$ " SE- 4x8

Oriented Strand Board ¹⁵/₃₂" - 4x8 Weyerhaeuser DIAMOND

Weyerhaeuser Diamond[™] Panels with Down Pore ³⁄₄" T&G 4x8

Weyerhaeuser Edge Gold[™] Panels with Down Pore ³⁄₄" & ⁷⁄₈" T&G 4x8

Weyerhaeuser Edge™ T&G panels ¾" T&G 4x8

HSMASOTE Sensible. Sound. Solutions.

Homasote 440 Panel (Sold in unit quantities) 1/2"x48x96

Homasote Pinacle 440 Panel (Priced by the piece - sold in piece quantities)

PLYWOOD

SYP CDX Rated Sheathing 3/8", 1/2", 5/8", 3/4" SYP BC 3/8", 1/2", 5/8", 3/4"

3/4" T&G U/L Sturdi-Floor

AC Panels 4x8 - 3/8", 1/2", 3/4"

3/8" - 2" OC Beaded Deluxe

Treated Plywood

1/2" - 4x8 CCA .40
 3/4" - 4x8 CCA .40
 15/32" Rated Sheathing 4-Ply
 23/32" Rated Sheathing

Special Order Available

Plywood SidingPremium & Deco

¹/₃₂" Rough Sawn No Groove Square Edge
¹/₃₂" Rough Sawn 4" OC Ship Lap Edge
¹/₃₂" Rough Sawn 8" OC Ship Lap Edge
¹/₃₂" Rough Sawn RBB Groove 12" OC SL

Edge Prem ¹¹/₃₂" Caribbean 1.6 Beaded Primed & Raw

INSULATION & WEATHERIZATION



Special Order Available

Custom Imprint Available Housewrap 9x100, 9x150, 9x195

INSULATION & WEATHERIZATION CONT'D

Styrofoam

DuPont® Styrofoam™ Residential Sheathing SE ½" – 4x8, 4x9

METAL & FORMING

Wire Mesh Rolls - 5x150 6/6, 10 x 10 (9 Rolls/bdl)

Wire Mat 42x84 (6x6, 10x10)

Rebar Grade 40 - #3, #4, #5 Grade 60 - #4, #5 Precut #4 (½") - 2'

PATIO & ENTRY DOORS

Neuma

Neuma Excel Gliding Patio Doors Unit Size 6068 Smooth White Glider

Special Order Available

Royal Series custom sizes available 6068 to 12080

CONTACT US

Atlanta Distribution

175 Alcovy Industrial Blvd. Dacula, GA 30019 Toll-free: 800.282.3370





PRODUCT OFFERING BOISE DISTRIBUTION CENTER TOLL-FREE: 800.221.3064 FAX: 208.429.3750



TRUS JOIST ENGINEERED **LUMBER PRODUCTS**



TJI[®] Joists

Some depths may be special order TJI® 110 - 91/2" to 14" TJI[®] 210 - 9½" to 16" TJI® 360 - 11%" to 16" TJI[®] 560 - 11⁷/₈" to 16"

TimberStrand[®] LSL 1.55E Beams

Some depths may be special order 1³/₄" in depths from 9¹/₂" to 14" 31/2" in depths from 91/2" to 14"

TimberStrand[®] LSL Headers

Some depths may be special order Headers

 $3\frac{1}{2}$ " in depths from $4\frac{3}{8}$ " to $11\frac{7}{8}$ "

TimberStrand[®] LSL Wall Framing

Check for Availability 2x4, 2x6 (1.3E) - Precut 2x8 (1.5E) - Precut

TimberStrand[®] StrandGuard™ LSL 1.3E Treated Sill Plate

Check for Availability 2x4, 2x6

Trus Joist[®] Rim Board

 $1\frac{1}{2}$ " in depths from $9\frac{1}{2}$ " to 16"

Microllam[®] LVL 2.0E Headers & Beams

Some depths may be special order 13/4" in depths from 51/2" to 20"

Parallam[®] PSL 2.2E Headers & Beams

Some depths may be special order 31/2" in depths from 91/2" to 24" 51/4" in depths from 91/2" to 24" 7" in depths from 91/2" to 24"

Parallam[®] PSL 1.8E Columns 3¹/₂"x3¹/₂", 3¹/₂"x5¹/₄", 3¹/₂"x7"

5¼"x5¼", 5¼"x7" 7"x7"

OTHER STRUCTURAL PRODUCTS

Engineered Wood Panels Weyerhaeuser / EDGE



Weyerhaeuser Edge™ T&G panels Weyerhaeuser Edge Gold™ T&G panels Also available: 3rd Party Sheathing & Flooring Stair Treads Radiant Barrier Sheathing 7/16" Industrial **OSB** Rim Board 11/8 in depths from 91/2" to 16" Glulam Products

Rosboro XBEAM QB

Glulam beams - 31/2", 31/8", 51/2", 51/8" and 63/4" architectural grade Treated & Appearance Grade Beams Special Order QB Special order glulams

HANGERS

Simpson EWP Hangers

LUMBER

#2 & Better Kiln Dried Doug Fir, Random Lengths - 2x4, 2x6, 2x8, 2x10, 2x12 #2 & Better Kiln Dried Doug Fir, PET Studs - 2x4, 2x6 Furring Strips - 1x2, 2x2 #1 KD Doug Fir - 2x4 Select Struct - 2x6, 2x8, 2x10, 2x12 Stakes 1x2, 12", 16", 24"

Boards & Patterns

#2Btr & 3&Btr

1x4-ESLP S4S Micro Eased Edge 8'-16' 1x6-ESLP S4S Micro Eased Edge 8'-16' 1x8-ESLP S4S Micro Eased Edge 8'-16' 1x12--ESLP S4S Micro Eased Edge 8'-16' #2&Btr

1x6-ESLP T&G V4E (WP4/WP4) 8'-16'


Cedar

WRC S1S2E KD Boards 2" Cedar Boards 2x4 Through 2x12 8'-16' WRC SIS2E KD Boards 7/8x4" - 12" 8' to 16' WRC V4E Reversible KD T&G Pattern 11/16x6" 8' to 16' WRC KD Rustic Channel Siding 7/8x8" 8' to 16' WRC KD Rabbetted Bevel Siding 11/16x8" RL 6' to 20' 0&E WRC KD Resawn Bevel Siding 11/16x8' RL 8' to 16'

Treated Lumber



SillBor™ WC 2x4 & 2x6 16' Polebarn Stock 4x6 12' .60 CCA 6x6 8'-26' .60 CCA 2&BTR Hem Fir 0.15 CA-C Ground Contact 2x4 8, 10, 12 & 16 2x6 8, 12, 16 & 20' 2x8 16' 2x10 16 & 20' 4x4 8, 10, 12 & 16' 4x6 12, 16 & 20' 4x10 12, 16 & 20' 1/2", 5/8" & 3/4" .60 CCA Plywood



PRODUCT OFFERING BOISE DISTRIBUTION CENTER

Timbers

#1&BTR FOHC 4x4 8-16' 4x6 8-16' 6x6 8-20' 6x8 8-20 #2&BTR 70% FOHC 4x4 8-20' 4x6 8-20' 6x6 8-20' 6x6 8-20' 6x6 8-20'

Railroad Ties | Mill-Direct Trucks Available

#1 and #2 8

SIDING & TRIM

AZEK Trim with PaintPro[®] Technology Two-sided, Reversible Finish

 $4/4 \times 2 - 16'$ $4/4 \times 3 - 16'$ $4/4 \times 4 - 16'$ $4/4 \times 6 - 16'$ $4/4 \times 8 - 16'$ $4/4 \times 10 - 16'$ special order $4/4 \times 12 - 16'$ $5/4 \times 4 - 16'$ $5/4 \times 6 - 16'$ $5/4 \times 8 - 16'$ $5/4 \times 10 - 16'$ special order $5/4 \times 12 - 16'$

- Collins TruWood® Siding & Trim
- Lap and Specialty Sidings
- 1/2" Cottage Lap, Old Mill Lap Siding, Soffit and Adobe Panels
- 7/16" Lap Siding and Panels-Textured and Smooth
- 4x7 4x8 4x9 8"0C
- ¹/₂" Designer Shakes- Round, Old Mill Shingle and Crafts Stagger
- Reversible Trims 4/4 5/4 and new 4/4 x 2.5

SIDING & TRIM - CONT'D

ghostwood

Montana Ghost Wood Reclaimed Wood Alternative: Bannack Brown, Silver City 1x4 Square Edge - 12' 1x6 Square Edge - 12' 1x6 Ship Lap 12' & 16' 1x8 Ship Lap 12' & 16' 1x10 Ship Lap 12' & 16'

DECKING & RAILING



TimberTech AZEK Decking Vintage Collection Landmark Collection TimberTech PRO Decking Terrain Collection Legacy Collection Reserve Collection TimberTech EDGE Decking Prime+ Collection DRYSPACE[™] Kits & Components Fastening systems and matching screws

₽ rdi.

RDI Railing Avalon Aluminum Railing - black & white Metal Works Excalibur Railing Finyl Line Vinyl Railing

OTHER DISTRIBUTED PRODUCTS

Sound Control

Foundation Products

Weyerhaeuser LSL Concrete Edge Form Steel construction stakes Wire mesh – rolls and mats Rebar & Cut rebar Tie wire Homex® expansion joint 3/4" & 1-1%" BBOES HDO, BBO&ES, & MDO Concrete Form

Owens Corning®



Owens Corning[®] Insulation FOAMULAR[®] XPS Wall Sheathing PROPINK[®] Wall Sheathing PINK[®] EcoTouch Batt Insulation

Housewrap and Underlayment



REX Housewrap

Custom 2-color printing available

REX TECHNOply, #15 Synthetic Roof

REX SynFelt, #30 Synthetic Roof Underlayment sq rolls

Bluebond Tape Special Order

Panel Products

ARAUCO. AC Plywood Arauco 4/4", 3/8", 1/2", 5/8", 3/4" 3/4" AB Marine Grade 3/4", 11/8" T&G Sturd-I-Floor CDX 4x8

WE OFFER DESIGN SERVICES!

CONTACT US Boise Distribution Center

2600 E Amity Rd Boise, ID 83716 Toll-free: 800.221.3064 Fax: 208.429.3750





PRODUCT OFFERING CENTRAL CALIFORNIA REGION

FRESNO 800.292.0704

WORLD-CLASS DISTRIBUTION SINCE 1921

STRUCTURAL FRAME

Trus Joist[®] Engineered Lumber Products



TJI[®] Joists

 $\begin{array}{l} TJI^{\circledast} \ 110 \ - \ 9 \ ^{\prime \prime } \ to \ 14" \\ TJI^{\circledast} \ 210 \ - \ 9 \ ^{\prime \prime } \ to \ 16" \\ TJI^{\circledast} \ 230 \ - \ 9 \ ^{\prime \prime } \ to \ 16" \\ TJI^{\circledast} \ 360 \ - \ 11 \ ^{\prime \prime } \ to \ 20" \\ TJI^{\circledast} \ 560 \ - \ 11 \ ^{\prime \prime \prime } \ to \ 20" \\ TJI^{\circledast} \ 560D \ - \\ 18" \ to \ 24" \ and \ 11 \ ^{\prime \prime } \ to \ 24" \ - \\ \end{array}$

Special order

 TimberStrand® LSL 1.55E

 1¾" in depths from 9½" to 16"

 3½" in depths from 9½" to 14"

TimberStrand[®] LSL Rim 1.3E 1¼" in depths from 9½" to 16" 1½" in depths from 18" to 24"

Special order

TimberStrand[®] LSL Wall Framing

2x4, 2x6 (1.6E)

Microllam LVL 2.0E Headers & Beams

Parailam[®] PSL 2.2E 3½" in depths from 9½" to 18" 5¼" in depths from 9½" to 18" 7" in depths from 9½" to 18"

Parallam[®] PSL 2.2E - Deep Depth 3½" in depths from 20" to 24" 5¼" in depths from 20" to 24" 7" in depths from 20" to 24"

Parallam[®] PSL 1.8E

3½"x3½", 3½"x5¼", 3½"x7" 5¼"x5¼", 5¼"x7" 7"x7"

Engineered Wood Panels



Weyerhaeuser OSB Edge Panels Weyerhaeuser OSB Edge Gold Panels

Weyerhaeuser Sheathing Weyerhaeuser Stair Treads Radiant Barrier Sheathing Plywood Sheathing

Lumber

Doug Fir P.E.T. studs, 92-1/4", 104-1/4" and 116-1/4"

Dimensional Lumber

- Premium and Standard Grades
- Railcar and truckload direct shipments

Glulam Beams




Rosboro X-Beam Architectural Appearance Glulam – Beams, Columns, I-Joist compatible and traditional Glulam depths

RMT - Rosboro Manufactured Timbers



Alaskan Yellow Cedar GLB Call for Quote Custom Glulam Beams Call for Quote



FOUNDATION PRODUCTS

Construction Stakes (wood, steel) Wire Mesh – Rolls and Mats Rebar / Rebar Dowels Homex[®] Expansion Joint TimberStrand[®] LSL Concrete Form Board BBOES and MDO Form Ply Value Form Tie Wire

DECKING AND RAILING



TimberTech AZEK Decking VintageCollection Landmark Collection Harvest Collection TimberTech PRO Decking **Terrain Collection Reserve Collection** Legacy Collection TimberTech EDGE Decking PremierCollection Prime+ Collection TimberTech Deck ReliaBoard® TimberTech Railing **Classic Composite Series** Drink Rail Radiance Rail Premier Rail Contempory Rail Radiance Rail Express Builder Rail Impression Rail Impression Rail Express



Fortress[™] Railing Systems

PRODUCT OFFERING CENTRAL CALIFORNIA REGION

SIDING AND TRIM

🕢 JamesHardie

James Hardie[®] Artisan[®] Lap, Artisan[®] Trim and Artisan[®] V-Rustic James Hardie[®] Products -HardiePlank[®] -HardiePanel[®] -HardieSoffit[®] -HardieShingleside[®] -HardieBacker[®] -HardieTrim[®] -Hardie Reveal Panel[™] -HardieWrap[®] ColorPlus[®] Product Line Aspyre Collection

TruWood

Collins TruWood[®] Siding and Trim Simplicity Siding Accessories

TAMLYN

Tamlyn[®] Xtreme Trim *Tamlyn[®] Xtreme Blocks *Tamlyn[®] Drainable Housewrap ***Special order**



RealSoffit Wall & Ceiling Collection RusticSeries prefinished fiber cement siding products RealPost Colorguard Program



PaintPro Trim Reversable PaintPro Sheets Reversable Trim Frontier / Traditional Ship Lap Trim Sheets - Traditional Corner Boards 1-piece Skirt Board Integrated Drip Edge Column Wrap Trim Adhesive Moulding

INSULATION PRODUCTS

CertainTeed E

CertainTeed Insulation Products



RexWrap[™] Plus Housewrap Rex[™] SynFelt Synthetic Roof Underlayment RexWrap[™] Fortis 360 Drainable Housewrap

Henry

Fortifiber Insulation Products Moistop EZ Seal Moistop PF Flash Moistop NEXT Flash Moistop Corner & Sealant Building Paper 1-ply & 2-ply Aquabar Buildiing Paper Blueskin Underlayment Blueskin Waterproof Membrane Blueskin Vapor Barrier WeatherSmart Housewrap

PANELS AND SPECIALTY

Plywood Underlayment

🛞 ARAUCO.

Arauco ACX Arauco T1-11 Siding Thermo-ply® Protective Sheathing

Sound Control

HSMASOTE[®] sensible. Sound. 440 SoundBarrier[®] Soundboard Whiteboard

SOFTWARE

Forte[™] Javelin[™] Estima[™] Whole house take-offs Envisioneer[™], from Weyerhaeuser and Cadsoft[®] LateralWorx, from Weyerhaeuser and Structuralsoft

INTEGRATED SERVICES

Joist Placement Plans/Layouts Design Consultation Technical Support

CONTACT US


Fresno Distribution Center

3267 S. Willow Ave. Phone: 800-292-0704 Fresno, CA 93704 Fax: 559-486-0190





PRODUCT OFFERING SOUTHERN CALIFORNIA AREA FONTANA 800.647.7762 | SANTA CLARITA 800.321.0728



WORLD-CLASS DISTRIBUTION SINCE 1921

SIDING & TRIM

JamesHardie

James Hardie® Products Aspyre Collection ColorPlus® HardiePlank® HardieShingleside® HardiePanel® HardieTrim® HardieSoffit® Artisan® Collection HardieBacker® Hardie® Reveal® Panel Hardie® Textured Panel

Colline Products are SIDING TRIM

Collins TruWood® Siding and Trim

WOODTONE Woodtone RealWood[™] Exterior Trim RealTrim Treated[™], Pacific Trim[™], Wall & Ceiling Paneling, RealPost[™] Rustic Series Coating Program & AbsoluteCedar Post

Siding, Shingles, Board & Batten Frontier Trimboard Frontier Rabbeted Trim Beadboard & Beaded Sheet Tongue & Groove Shiplap Sheet Trim Corner Boards Trim Adhesive Moulding Ask your rep about PaintPro® technology

INSULATION & WEATHERIZATION

Fortifiber Building Systems Group* Henry.

Jiffy Seal[®] Waterproofing Membrane Rmax[®] Rigid Insulation Benjamin Obdyke[®] Invisawrap UV

INSULATION & WEATHERIZATION - CONTINUED

Styrofoam. DuPont[®] Protection Board

DECKING

TimberTech

TimberTech AZEK Decking Vintage Collection Harvest Collection Landmark Collection TimberTech PRO Decking **Terrain Collection** Legacy Collection **Reserve Collection** TimberTech EDGE Decking Premier Collection **Prime Collection** Prime+ Collection TimberTech Deck ReliaBoard® TimberTech AZEK Porch **Composite Railing** Premier Rail®, RadianceRail®, Drink Rail, Light & Accessories Radiance Rail Express Packs, Lighting & Accessoies **Builder Rail** Impression Rail Express **Composite & Aluminum Baluster** Packs Cable Rail & Accessories

PANELS AND SPECIALTY PRODUCTS

Hardboard Tempered Structural Plywood Plywood Underlayment



Arauco-USA Plywood Fry Reglet Architectural Metals

PANELS & SPECIALTY PRODUCTS - CONTINUED

Fortifiber® Flashings Tamlyn® Extreme Trim Simplicity Siding Accessories Drywall Shims Cedar Shims Building Paper Stucco Netting Rolls & Sheets

Sound Control

HSMASOTE Sensible. Sound. Solutions.

Homasote[®] Products Soundboard Whiteboard

STRUCTURAL FRAME

Glulam Beams

Rosboro X-Beam[™] Glulams Western Structures Custom Glulam Beams

Trus Joist[®] Engineered Lumber Products

Trus Joist

TJI[®] Joists TJI[®] 110 - 9½" to 14" TJI[®] 210 - 9½" to 16" TJI[®] 230 - 9½" to 16" TJI[®] 360 - 11%" to 20"

TJI[®] 560 - 11⁷/₈" to 20"

PRODUCT OFFERING SOUTHERN CALIFORNIA AREA

STRUCTURAL FRAME - CONT'D

TJI[®] 560D -18" to 24" - special order

TimberStrand[®] LSL 1.55E

13/4" in depths from $9\frac{1}{2}$ " to 16" $3\frac{1}{2}$ " in depths from $9\frac{1}{2}$ " to 16"

TimberStrand[®] LSL Rim 1.3E

 $1\frac{1}{2}$ " in depths from $9\frac{1}{2}$ " to 20" $1\frac{1}{4}$ " in depths from $9\frac{1}{2}$ " to 16"

TimberStrand[®] LSL Wall Framing

2x4, 2x6 (1.6E)

TimberStrand[®] StrandGuard[™] LSL Treated Sill Plate

2x4, 2x6 (1.3E)

Microllam LVL 2.0E Headers & Beams

13/4" in depths from 51/2" to 18", 20", 24"

Parallam[®] PSL 2.2E

- 3% in depths from 9% to 18", 20", 22", 24"
- 7" in depths from $9\frac{1}{2}$ " to 18", 20", 22", 24"

Parallam[®] PSL 1.8E

3½"x3½", 3½"x5¼", 3½"x7" 5¼"x5¼", 5¼"x7" 7"x7"

Engineered Wood Panels



Weyerhaeuser OSB Edge Panels Weyerhaeuser OSB Edge Gold Panels Weyerhaeuser OSB Sheathing Radiant Barrier Sheathing

Weyerhaeuser

STURDISTEP

Weyerhaeuser SturiStep Stair Treads

Lumber

Dimensional Lumber Premium and 2/Btr 2x4, 2x6, 2x8, 2x10,2x12 8'-20' lengths Green Doug Fir 1/Btr S4S 2x4 8'-20' lengths Doug Fir Studs Green & Dry 2/Btr 2x4 and 2x6 92-1/4", 104-1/4", 116-1/4"

Lumber - Cont'd

Posts & Beams 1/Btr and 2/Btr 3x4, 3x6, 3x8, 3x10, 3x12, 4x4, 4x6, 4x8, 4x10, 4x12 8'-20' lengths

INTEGRATED SERVICES

Joist Placement Plans/Layouts Design Consultation Technical Support

FOUNDATION & WALL PRODUCTS

Construction Stakes (Wood, Steel) Welded Wire Reinforcement – Rolls and Mats Rebar Homex® Expansion Joint Tie Wire Sill Screed Stucco Netting Stone Wire Stucco Corner Diamond Lath Drywall Shims Edge Form-LSL Concrete Form ValuForm® by Collins Products, LLC

CONTACT US

SANTA CLARITA Distribution Center

27027 Weyerhaeuser Way Santa Clarita, CA 91351 Toll Free: 800-321-0728 Fax: 661-250-1029

FONTANA Distribution Center

17400 Slover Ave. Fontana, CA 92335 Toll Free: 800-647-7762 Fax: 909-877-3808 **AREA GENERAL MANAGER** Graziella Terranova

INSIDE SALES Kressie Stuart Tim Phipps

INSIDE SALES Walter Frederick Lovell Williams

PRODUCT SALES

Rex Milam - Steel & Specialty Dora Lopez - Panel Products OUTSIDE SALES Jeff Herman 818.269.9708

CUSTOMER SERVICE

Monique Perez Patricia Larson

OUTSIDE SALES Jacqueline Palazzolo: 909.201.4362 Conrad Flores: 858-337-9243

CUSTOMER SERVICE Mistiann Stegemann





PRODUCT OFFERING NORTHERN CALIFORNIA REGION

STOCKTON 800.672.2130 | SACRAMENTO 800.952.5616 REDDING 800.233.7888 | FRESNO 800.292.0704

WORLD-CLASS DISTRIBUTION SINCE 1921

STRUCTURAL FRAME

Trus Joist[®] Engineered Lumber Products



TJI[®] Joists

18" to 24" - special order $TJI^{\circledast} 110 - 9\frac{1}{2}" \text{ to } 14"$ $TJI^{\circledast} 210 - 9\frac{1}{2}" \text{ to } 16"$ $TJI^{\circledast} 230 - 9\frac{1}{2}" \text{ to } 16"$ $TJI^{\circledast} 360 - 11\frac{1}{8}" \text{ to } 16"$ $TJI^{\circledast} 560 - 11\frac{1}{8}" \text{ to } 16"$ $TJI^{\circledast} 560D - 11\frac{1}{8}" \text{ to } 24" - \textbf{special order}}$

TimberStrand[®] LSL 1.55E

1-3/4" in depths from 91/2" to 16" 3-1/2" in depths from 91/2" to 16" 31/2"x16 LSL

TimberStrand[®] LSL Rim 1.3E

1-1/4 in depths from 9-1/2" to 16"

TimberStrand[®] LSL Wall Framing 2x4, 2x6 (1.6E)

(Sold in specific lengths only)

TimberStrand[®] StrandGuard[™] LSL Treated Sill Plate

2x4, 2x6 (1.3E) (Sold in specific lengths only)

Microllam LVL 2.0E 2600Fb Headers & Beams

Parallam[®] PSL 2.2E 2900Fb

 $3\frac{1}{2}$ " in depths from $9\frac{1}{2}$ " to 24" $5\frac{1}{2}$ " in depths from $9\frac{1}{2}$ " to 24" 7" in depths from $9\frac{1}{2}$ " to 24"

Parallam[®] PSL 1.8E

3½"x3½", 3½"x5¼", 3½"x7" 5¼"x5¼", 5¼"x7" 7"x7"

Engineered Wood Panels



Weyerhaeuser OSB Edge Panels Weyerhaeuser OSB Edge Gold Panels Weyerhaeuser Sheathing Weyerhaeuser Stair Treads Radiant Barrier Sheathing Plywood Sheathing

Lumber

Doug Fir P.E.T. studs, 92-1/4", 104-1/4" and 116-1/4"

Dimensional Lumber

- Premium and Light Wane Grades
- Railcar, Van and Flatbed Mill Direct Shipments

-Special order - Timbers up to 24"x24", KD Timbers, long lengths, roughsawn and poles

Glulam Beams



Rosboro X-Beam Architectural Appearance Glulam – Beams, Columns, I-Joist compatible and traditional Glulam depths

RMT - Rosboro Manufactured Timbers Glulam Beams - Cont'd

Western STRUCTURES, INC.

Alaskan Yellow Cedar Glulam Beams 3-1/8" x 12" 16' 20' 24' 28' 3-1/8" x 13-1/2" 16' 20' 24' 28' 5-1/8" x 12" 16' 20' 24' 28' 5-1/8 x 13-1/2" 16' 20' 24' 28'

Custom Glulam Beams Call for Quote

FOUNDATION PRODUCTS

Construction Stakes (wood, steel) Wood stakes available in 1x2 and 1x3 Wire Mesh – Rolls and Mats Rebar - #3, #4, #5, #6, #7, #8 available in 20' Cut Rebar TimberStrand[®] LSL Concrete Form Board BBOES and MDO Form Ply

ValuForm® by Collins Products, LLC

SIDING AND TRIM




Aspyre Artisan Collection - V-Groove, Ship Lap, Bevel Channel, Square Channel, Beaded Lap, Smooth/Textured Lap and Trip Aspyre Reveal Panel™

James Hardie[®] Products Z10 &Z5

- -HardiePlank[®] -HardiePanel[®]
- $-HardieSoffit^{\texttt{®}} \quad -HardieShingleside^{\texttt{®}}$
- -HardieBacker[®] -HardieTrim[®]

-HardieWrap®



PRODUCT OFFERING NORTHERN CALIFORNIA REGION

SIDING AND TRIM - CONT'D

Statement Collection Z10 and Z5 -15 Colors Dream Collection Z10 and Z5 -

Custom Color Selection

TruWood

Collins TruWood® Siding and Trim



Tamlyn[®] Xtreme Trim Tamlyn[®] Xtreme Blocks Tamlyn[®] Drainable Housewrap

Doug Fir Siding Simplicity Siding Accessories



Available by special order Color match Nails available in Collated and Hand Drive



AZEK Frontier Trimboard AZEK Frontier Rabbeted Trim Beadboard & Beaded Sheet Tongue & Groove Nickel Gap Tongue & Groove Shiplap Sheet Trim 1-piece Skirt Board Integrated Drip Edge Column Wrap Trim Adhesive Moulding

INSULATION PRODUCTS

CertainTeed E

CertainTeed Insulation Products



INSULATION PRODUCTS - CONT'D

RexWrap[™] Fortis 360 Drainable Housewrap



Fortifiber Building Systems Group® Protecting Your World from the Elements®

Fortifiber Insulation Products

Henry

Building Envelope Systems Waterproof Flashing Membranes Weather Resistant Barriers & Sealants

DECKING AND RAILING



TimberTech AZEK Decking Vintage Collection Harvest Collection Arbor Collection TimberTech PRO Decking **Terrain Collection Tropical Collection** Legacy Collection TimberTech EDGE Decking Premier Collection **Prime Collection** TimberTech Deck ReliaBoard® TimberTech AZEK Porch TimberTech Pavers, Grids & Accessories DRYSPACE® Components Premier Rail Packs, Lighting & Accessories RadianceRail® & RadianceRail® Express Packs, Lighting & Accessories Evolutions Rail® Packs, Lighting & Accessories Composite, Aluminum & CableRail Baluster Packs Impression Rail® Express Rail Cortex Fastening System

FORTRESS

Fortress[™] Railing Systems

PANELS AND SPECIALTY

Plywood Underlayment



Thermo-ply® Protective Sheathing

Sound Control

Sensible. Sound. Solutions HSMASOTE 440 SoundBarrier® 1/2" 4x8' Panel 3/4" 4'x8' Panel Homex[®] 300 Expansion Joint/ Forming - 1/2" x 3-1/2" x 120' Burlap - 1/2" 4'x8 Panel PINnacle Tackboard - 1/2" 4'x8 Panel NovaCork - 1/2" 4'x8 Panel Soundboard Whiteboard

SOFTWARE

Forte[™], Javelin[™], Estima[™] Envisioneer™, from Weyerhaeuser and Cadsoft®

INTEGRATED SERVICES

Joist Placement Plans/Layouts **Design Consultation Technical Support**

CONTACT US

Sacramento Sales

(Sacremento & Surrounding area) Sales: 800-952-5616 Technical: 800-644-4856 Fax: 916-925-3745

Stockton Distribution Center

(Stockton & Surrounding area) Phone: 800-672-2130 Fax: 209-942-3175


Redding Distribution Center

(Redding & Surrounding area) Phone: 800-233-7888 Fax: 530-243-5516





PRODUCT OFFERING CHARLOTTE DISTRIBUTION TO ORDER: 800.645.9370



WORLD-CLASS DISTRIBUTION SINCE 1921

ENGINEERED LUMBER PRODUCTS

Trus Joist

TJI[®] Joists

TJI[®] 110 - 11⁷/₆", 14" TJI[®] 210 - 9¹/₂" to 16" TJI[®] 230 - 11⁷/₆" to 16" TJI[®] 360 - 11⁷/₆" to 18" TJI[®] 560 - 11⁷/₆" to 16"

TimberStrand[®] LSL 1.3E

Rim Board

1¼"in depths from 11%" to 18" - TS 1%" in depths from 9½" to 16" - OSB Headers

 $3\frac{1}{2}$ " in depths from $4\frac{3}{8}$ " to $7\frac{1}{4}$ "

TimberStrand[®] LSL Wall Framing

2x4, 2x6 (1.3E) 2x8 (1.5E)

Microllam[®] LVL 1.9E

 $1^{3}\!\!/\!\!4"$ in depths from $7^{1}\!\!/\!\!4"$ to 24"

Parallam[®] PSL 2.0E Headers & Beams

 $3\frac{1}{2}$ in depths from $9\frac{1}{4}$ to 18 $5\frac{1}{4}$ in depths from $9\frac{1}{4}$ to 18 7x18

Parallam[®] PSL 1.8E Columns

3½"x3½", 3½"x7" 5¼"x5¼", 5¼"x7" 7"x7"

Parallam[®] Plus Treated PSL

Beams CA 3½" in depths from 9¼" to 16" 5¼" in depths from 9¼" to 16" Columns CCA 5¼"x5¼"

Glulam Products

Rosboro

Glulam Beams Architectural Appearance Grade Glulam Columns Custom Glulam Products *Call for custom size availability*

BOARDS & PATTERN STOCK

Euro Pine Pattern 1x6 12,16 T&G E&CB WP4 (Pine) 1x8 12,16 T/G Nickle Gap WP4 (Pine) 2x6 12,16 T/G VJ1S (Pine) Euro Spruce Boards 1x4 - 1x12 SYP C & Btr KD S4S Board 1x4 - 1x12 1x4, 1x6 8-16' SYP T&G Beaded V-Joint Back 1x4. 1x6 8-16' SYP T&G C&Btr SE Flooring (23/32")Radiata Pine EGFJ Primed Boards 1x4, 6, 8, 10: 16' Only (19/32") Radiata Pine EGFJ T&G Nickle Gap Primed 1x6 - 16' PPLP #2 EE Boards 1x4 - 1x12 PPLP #2 T&G Nickle Gap WP4 1x8 - 16' EWP S1SE STD 1x12 12' and 16' Only

STRUCTURAL PRODUCTS

SYP Lumber

Weyerhaeuser

Framer Series™ Lumber Dimension & Pre-cutWeyerhaeuser #1 & #2 Pro Series Lumber

Spruce Dimensional Lumber

Spruce Studs 2x4, 2x6, 2x8 R/L

PANEL PRODUCTS

OSB



Edge™ T&G panels Edge Gold™ panels Weyerhaeuser Diamond™ panels SturdiStep™ OSB stair treads 11.5"x16' GP 7/16" 8', 9', 10'

PANEL PRODUCTS - CONT'D

RS Plywood & Underlayment

CDX ³/₈", ¹/₂", ⁵/₈", ³/₄"

Sanded

GP Ply-Bead 2" OC - 11/32" Subject to Availability

ACX Panels $(4x8) - \frac{1}{4}$ " to $\frac{3}{4}$ " 11/32" 2" OC Deluxe Beaded

Specialty Panel Products

³⁄4" 49x97 MDF

TREATED PRODUCTS



Pressure Treated Laminated Columns

DCA - 4x4x10; 6x6x8, 10, 12; 8x8x10, 12; 10x10x10, 12

Pressure Treated Plywood DCA 1/2", 5/8", 3/4"

Porch Flooring DCA ⁵⁄4"x4x10, 12, 16

Jumbo Pickets

KDAT Decking

Premium ⁵⁄₄x6 10'–16' 2x4 & 2x6; 12' & 16' 2x6 12' & 16'

Pressure Treated DCA-C

#1 "Select" S4S 2x4, 2x6-10'-16' #1 S4S 2x8,10,12-12' and 16' Only D&Btr S4S 1x4, 1x6, 1x8-12', 16'

Fire-Treated Lumber & Plywood

FRIDAY

 $\begin{array}{l} 2x4 \; 10', \; 12', \; 16' \\ 2x6 \; 10', \; 12', \; 16' \\ 2x8, \; 2x10, \; 2x12 \\ available \; in \; 10', \; 12', \; 16' \; only \\ 2x12 \; - \; 10', \; 16' \; only \\ \frac{1}{2}'', \; \frac{5}{8}'', \; \frac{3}{4}'' \; CDX \end{array}$

DELIVERY DAYS

MONDAY TUESDAY WEDNESDAY THURSDAY

PRODUCT OFFERING CHARLOTTE DISTRIBUTION

WESTERN RED CEDAR

weyerhaeuser CEDARONE^{*}

Siding & Paneling - Bevel, Channel, T&G Green & KD Boards Knotty Boards Knotty S4S Dimension Premium Knotty Rough Dimension Knotty Beams & Timbers Shakes & Shingles R&R Sidewall Shingles Balusters **Call for custom size availability**

SIDING & TRIM

James Hardie Products



ARTISAN:

Shiplap, Square Channel, Bevel Channel, Beaded Artisan Lap, V-Groove James Hardie® Primed & ColorPlus® HardieZone® – HZ5 & HZ10 HardiePlank® Siding HardieSoffit® HardieBacker® HardiePanel® HardieShingleside® Shingles HardieTrim® Caulking & Paint Kits

WOODTONE Collection

NOODTONE

WRC Smooth 6x6, 8x8 - 10' and 12' Knotty WRC RS 6x6, 8x8 - 10' Knotty Cedar SPF KD S4S 4x4, 6x6, 8x8 Gray Pri SPF KD RS 6x6-10 Grey Pri 8x8-9 Brown Sugar Real Soffit 1x6-14' SPF KD EM-V Am Nut Brown, English Porter (packs of 6) Real Trim 5/4x8-12' SPF RS Brown Sugar Corbel 8x15-24" SPF KD RS FJ Brown Sugar TOUCHUP Am Nut Brown, Brown Sugar, Eng Porter, Irish Cream

Easy Trim Aluminum Mouldings

easytrim

DECKING & RAILING

EverGrain COMPOSITE LUMBER Classic Collection

Envision

Distinct Collection Variegated Color

Inspiration Collection

FORTRESS

AL13 Aluminum Railing AL13 Home Aluminum Railing Fe26 Iron Railing Panels and Balusters Ask about our railing accessories



EVOLUTION Steel deck framing-evolved

TAM-RAIL

Straight Rail Kits Stair Rail Kits Post Kits Post Sleeves Accessories

STARB

Color Matching Screws for TAMKO Composite Lumber

OTHER DISTRIBUTED PRODUCTS

Insulation

Styrofoam.

DuPont® Styrofoam® Duramate Plus DuPont® Styrofoam® Residential Sheathing DuPont® Styrofoam® Blue Board DuPont® Thermax DuPont® Sill Seal DuPont® WeatherMate Housewrap

Housewrap



REX Wrap HouseWrap 9'x150'

Foundation Products Wire Mesh 6/6, 10/10 5' x 10' (9 rolls/Bdl.)

O HUCOR O

Rebar Grade 40 - #3, #4, #5 Grade 60 - #3, #4, #5


CONTACT US

Charlotte Distribution

4525 Stough Road Concord, NC 28027 Toll-free: 800.645.9370



Weyerhaeuser **PRODUCT OFFERING** TEXAS | DALLAS TOLL-FREE 800.527.3868



WORLD-CLASS DISTRIBUTION SINCE 1921

LOCAL 972.418.1110

WESTERN RED CEDAR

CEDARONE

Siding & Paneling 1x8 8'-20' Rustic Channel

1x6 8'-20' T&G

6" & 8" Bevel

1x6 KD SEL Prem TG-V4E Doug Fir (Call for lengths)

Appearance Grade Boards

1x2 8'-16' S1S2E

1x4-1x12-8'-20' S1S2E

Appearance Grade Decking

2x6 8'-20' 2-face S4S

5/4x6 8'-20' RED S4S

2x2x36" Cedar Balusters D&Btr and Knotty Grades

Appearance Grade S4S Dimension

2x3 8'-12' Std&Btr S4S 2x4 8-16' Std&Btr S4S

Appearance Grade Rough Dimension 2x2-2x12 8'-20' Perf Rough

Appearance Grade Timbers

4x4-12x12 8'-20' **Exclusion of 6x10, 8x10

TRIM AND SPECIALTY SIDING

Woodtone Trim & Siding



RealTrim Treated

RealSoffit Wall & Ceiling Collection RusticSeries prefinished fiber cement & composite siding products

RealPost Columns

Miratec Trim

MIRATEC[®]

4/4 2" - 12" 5/8 2" - 12"

PVC & COMPOSITE DECKING

TimberTech

TimberTech AZEK® Vintage Collection® TimberTech AZEK® Landmark Collection™ TimberTech AZEK® Harvest Collection® TimberTech PRO® Legacy Collection TimberTech PRO® Reserve Collection TimberTech PRO® Terrain Collection® TimberTech EDGE® Prime+ Collection® TimberTech EDGE® Prime Collection®

Railing

Classic Composite Series Impression Rail Express®

Fasteners

CONCEALoc® Hidden Fasteners FUSIONLoc® Hidden Fasteners TOPLoc® Fascia Fasteners Cortex® Fasteners SIDELoc® Fasteners EdgeLoc® Fasteners

LUMBER

Dimensional Lumber

2x4 thru 2x12 #2 SYP 2x4 thru 2x6 #2 SPF 2x6 thru 2x12 LLGDF Studs -DDF, SPF, FJ

GLULAM PRODUCTS

A ROSBORO

Glulam Beams, Architectural Grade – 3¹/₂"x9" - 18"; 5¹/₂"x11⁷/₈"-24"

High Performance 3000FB 2.2E (TRUE)

INSULATION & WEATHERIZATION

Alpha Protech Engineered Products

Rex Wrap Housewrap – Custom Print Available

Rex Wrap Plus Housewrap – Custom Print Available

Rex TECNOply Roofing Underlayment Rex SynFelt Roofing Underlayment Rex Wrap Fortis



OX SIS (Struct. Insul. Sheathing) THERMO-PLY®

Styrofoam.

Check for Availability

DuPont® Styrofoam® Duramate Plus DuPont® Styrofoam® Residential Sheathing DuPont® Styrofoam® Blue Board DuPont® Sill Seal DuPont® WeatherMate Housewrap DuPont® Tape

Sound Control

HSMASOTE EXPSN JT ½ x 3 ½ - 120 Panels ½ 4x8 and 4x10 ½ 4x8 Pinnacle 440

PRODUCT OFFERING TEXAS | DALLAS

BOARDS AND PATTERN STOCK

Boards

Southern Yellow Pine - 1x4, 1x6 #2

Euro Boards

1x4 - 16' 1x6 - 16' 1x8 - 16'

1x8 - 16 Nickel Gap

Pattern Stock

1x4 Flooring 5%x4 Beaded Ceiling 1x6 #105, #116, #117, #122 #2 & D-Grade 1x8 #105 and Shiplap 2x8 Log Cabin 2x6 EV1S CM 1x6 12'&16' Euro SPF Edge & Center Bead/WP4 REV T&G

TRUS JOIST ENGINEERED LUMBER PRODUCTS

rus loist A Weyerhaeuse

TJI[®] Joists

Some depths may be special order

TJI[®] 110 - 9½" to 14" TJI[®] 230 - 9½" to 16" TJI[®] 360 - 11%" to 20" TJI[®] 560 - 11%" to 20"

TimberStrand[®] LSL 1.55E Beams & Rim Board

Some depths may be special order 1³/₄" in depths from 9¹/₂" to 16" 3¹/₂" in depths from 9¹/₂" to 16"

TimberStrand[®] LSL 1.3E

Some depths may be special order Rim Board 11/5" in depths from 91/2" to 18" Headers

31/2" in depths from 43/8" to 111/4"

TimberStrand[®] LSL Wall Framing

Please call for length availability 2x4, 2x6 (1.3E) 2x8 (1.5E)

TimberStrand[®] StrandGuard[™] LSL 1.3E Treated Sill Plate

Please call for length availability 2x4, 2x6

Microllam[®] LVL 2.0E Headers & Beams

 $1^{3}\!\!\!/\!\!\!/4"$ in depths from $5^{1}\!\!/\!\!2"$ to 24"

Parallam[®] PSL 2.0E Headers & Beams

Some depths may be special order $3\frac{1}{2}$ " in depths from $9\frac{1}{4}$ " to 18"

5¼" in depths from 9¼" to 18"

7" in depths from $9\ensuremath{\ensure$

Parallam[®] PSL 1.8E Columns 3½"x3½", 3½"x5¼", 3½"x7" 5¼"x5¼", 5¼"x7" 7"x7"

XI

Engineered Wood Panels



Edge Gold[™] panels $- {}^{23}\!\!\!/_{32}$ " & 1½" T&G Edge Gold[™] panels $- {}^{23}\!\!\!/_{32}$ " & 1½" T&G Edge[™] panels $- {}^{23}\!\!\!/_{32}$ " T&G & SE



Roy O'Martin

Radiant Barrier Sheathings

Weyerhaeuser RBS - ½16" & ¹9⁄₃₂" LP TechShield™ - ½16" & ¹⁹⁄₃₂"

Panel Products

BC - ¼", 11⁄32", 15⁄32", 19⁄32", 23⁄32" BC - 11⁄32" 1.6" o.c.

PRS - ¹¹/₃₂", ¹⁵/₃₂", ¹⁹/₃₂", ²³/₃₂"

Sturdi floor - 23/32", 11/8"

Premium Siding - 11/32" no groove, 19/32" no groove, 19/32" 4" o.c., 19/32" 8" o.c.

FOUNDATION PRODUCTS

Wire Mesh - Rolls Rebar 10' and 20'

CONTACT US

Dallas Distribution Center

1810 John Connally Dr. Carrollton, TX 75006 Toll-free: 800.527.3868 Local: 972.418.1110





PRODUCT OFFERING DENVER DISTRIBUTION CENTER

TOLL-FREE 800.332.8291 / FAX 303.477.2284

WORLD-CLASS DISTRIBUTION SINCE 1921

ENGINEERED WOOD PRODUCTS

Trus Joist

TJI® Joists

 $\begin{array}{l} \text{TJI}^{\circledast} \ 110 \ - \ 91/2" \ to \ 117\%" \\ \text{TJI}^{\circledast} \ 210 \ - \ 91/2" \ to \ 16" \\ \text{TJI}^{\circledast} \ 360 \ - \ 117\%" \ to \ 16" \\ \text{TJI}^{\circledast} \ 560 \ - \ 117\%" \ to \ 16" \end{array}$

TimberStrand[®] LSL 1.55E

1³/₄" in depths from 9¹/₂" to 14"

Trus Joist Rim Board

1¼" in depths from 9½" to 18"

1% in depths from 9% to 16

TimberStrand[®] LSL 1.3E

TimberStrand[®] LSL Wall Framing

2x4, 1045/8" (1.3E Precut Studs)

2x6, 1045/8" (1.3E Precut Studs)

2x8 (1.5E Premium Lumber)

2x12 (1.5E Premium Lumber)

TimberStrand[®] StrandGuard[™] LSL Treated Sill Plate

2x4, 2x6 (1.3E) 2x8 (1.5E Premium Lumber)

Weyerhaeuser LSL Concrete Edge Form

1¼"x11%" - 16'

Microllam LVL 20E Headers & Beams

Microllam LVL 2.0E Truss Chord

Parallam[®] PSL 2.0E Headers

3½" in depths from 9½" to 18" 5¼" in depths from 9½" to 18" 7" in depths 11%" and 14"

Parallam[®] PSL 1.8E Columns

3½"x3½", 3½"x5¼", 3½"x7"

5¼"x5¼", 5¼"x7"

ENGINEERED OSB WOOD PANELS



Weyerhaeuser Edge™ T&G Panels ²³⁄₃₂", ⁷⁄₈", 1¹⁄₈"

Weyerhaeuser Edge Gold™ T&G Panels 23⁄32"

Sheathing 7/16", 15/32", 19/32", 23/32"

LUMBER

White Fir/Hem Fir 2x4 - 8'-20' 2x10 - 8'-20' 2x6 - 8'-20' 2x12 - 8'-20' 2x8 - 8'-20'

Swanson Group

Premium White Fir/Hem Fir

2x4 - 92⅓"	2x6 - 92%"
2x4 - 96"	2x6 - 96"
2x4 - 104%"	2x6 - 104%"

PANEL PRODUCTS



Arauco ACX CDX Fir Plywood & Underlayment



Blue Ridge Asphalt Impregnated Sheathing Blue Ridge Sound Board


DECKING & RAILING



TimberTech AZEK Decking Vintage Collection TimberTech PRO Decking Terrain Collection Legacy Collection Reserve Collection TimberTech EDGE Decking Prime+ Collection DrySpace ® Kits Evolutions Rail® Packs, Lighting & Accessories Impression Rail® Express Rail

Ø

rCl. RDI Excalibur Railing RDI Aluminum ADA Handrail



PRODUCT OFFERING DENVER DISTRIBUTION CENTER

WESTERN RED CEDAR

Siding - Bevel, Channel and T&G (STK & Clear)

Deck Boards

SELKIRK

7/8" Boards IRC #3 & Btr Rough Dimension Rough Posts & Columns Rough Beams & Timbers Fencing Picket %", %", 34" Fence Post and Rail

SIDING & TRIM

🥢 JamesHardie

HardiePlank® Siding Panels SM/CM HardiePlank® Lap Siding Panels SM HardieSoffit® SM/CM HardiePanel® SM/CM HardieShingle® HardieBacker® 5/4 RealTrim Treated AbsolutePost S4S - 6x6 - 10', 12' AbsolutePost Resawn - 6x6 - 10', 12' and 8x8 - 12'

AZEK

AZEK Trim 4/4" Frontier Trim 4/4" & 5/4" Paint Pro Trim

Lap Siding Panel Siding ¼ and ¼ Trim Boards Shingle Siding



RealTrim[™] Treated Combed Face 1x4, 1x6 –16' RealTrim[™] Treated S4S 2x2 – 8'

SIDING & TRIM - CONT'D

RealTrim[™] Treated Combed Four Sides 2x4 - 12', 16' 2x6 - 10' - 20' 2x8 - 10' - 20' 2x10 - 12' - 20' 2x12 - 16'RealSoffit[™] Wall & Ceiling Collection 1x6 - T&G and End-matched

RealPost[™] Combed Four Sides

4x4 – 10', 12' 6x6 – 10', 12'

8x8 - 10', 12'

Rustic Series[™] Prefinished Fiber Cement Siding (on James Hardie)

ghostwood

Ghost Wood Alternative Reclaimed Wood

Stocking Colors: Bannack Brown & Silver City Ship Lap 1x6 - 12', 16'1x8 - 12', 16'1x10 - 16'Square Edge

1x4 - 8', 12' 1x6 - 8', 12'

INSULATION PRODUCTS

OWEN

Owens Corning® Insulation FOAMULAR® NGX Wall Sheathing PROPINK® Wall Sheathing

Housewr



Rex Wrap Housewrap Rex Wrap Fortis Lo-P Rex Wrap Fortis Hi-P Rex Wrap Fortis Commercial

SOUND CONTROL

HSMASOTE

440 Sound Barrier PINnacle Interior Panels

FOUNDATION PRODUCTS

Homex 300 Expansion Joint Wire Mesh – Rolls and Mats Cut Rebar - 1', 2', 3' and 4' Lengths Rebar - 10' and 20' Lengths Round Steel Stakes - 18", 24", 36" Tie Wire

STUCCO ACCESSORIES

Rolled Netting – 17 and 20 Gauge One Coat Corners Stripite – 4" and 6" Casing Bead Sill Screed

CONTACT US


Denver Distribution Center

9115 East 90th Ave. Henderson, CO 80640 Toll-free: 800.332.8291 Local: 303.433.8571 Fax: 303.477.2284





PRODUCT OFFERING **EASTON DISTRIBUTION CENTER** TOLL-FREE: 800.627.2536



WORLD-CLASS DISTRIBUTION SINCE 1921

TRUS JOIST ENGINEERED LUMBER PRODUCTS



TJI[®] Joists

Some depths may be special order TJI 210 - 9 ¹/₂" to 16" TJI 230 - 9 ¹/₂" to 16" TJI 360 - 9 ¹/₂" to 20" TJI 560 - 11 ⁷/₈" to 20" TJI 560D - 11 ⁷/₈" to 20" Special Order

TimberStrand LSL 1.55e Beams

1 ³⁄₄" in depths from 9 ¹⁄₂" to 14" 3 1/2" in depths from 9 1/2" to 14"

TimberStrand LSL 1.3e **Rim Board and Headers**

Some depths may be special order **Rim Board** 1 1/8" in depths from 9 1/2" to 16" 1 1/4" in depths from 9 1/2" to 20" Headers

3 1/2" 7 1/4"

TimberStrand LSL

2x4, 2x6, 2x8 StrandGuard Sill Plate 2x4 & 2x6 Wall Framing Premium Lumber 1.5x7 ¼ 1.5x9 ½ 1.5x11 ⁷/₈ 1.5x14

Microllam LVL Headers and Beams

1 $3\!\!\!/4$ " in depths from 5 $1\!\!\!/2$ " to 24"

Parallam PSL Headers and Beams Some depths may be special order 3 1/2" in depths from 9 1/4" to 18" 5 1/4" in depths from 9 1/4" to 18" 7" in depths from 9 1/4" to 18"

Parallam PSL 1.8e Columns

3 ¹/₂"x3 ¹/₂", 3 ¹/₂"x5 ¹/₄", 3 ¹/₂"x7" 5¼"x5¼"

7"x7"

Parallam Plus Treated

Some depths may be special order Beams CA 3 1/2" in depths from 9 1/4" to 16" 5 1/4" in depths from 9 1/4" to 16" **Columns CCA**

5 ¼"x5 ¼" & 7"x7"

OTHER STRUCTURAL PRODUCTS

Weyerhaeuser Lumber

Framer Series Lumber 2x4 & 2x692%", 96", 104%", 116%" 2x4 8' thru 16' 2x6, 2x8, 2x10, 2x12 8' thru 20' Pro Series Lumber Special Order **ASK ABOUT OUR DIRECT ORDERS!**

KD SPF UT & BTR

1x2, 8' 1x3, 8' - 12' 1x4, 12' & 16' 1x6, 12' & 16' 2x3, 8'

KD DF #2&Btr

2x4 & 2x6, 8' - 20' 2x8, 2x10 & 2x12, 8' - 20' KD DF #2&Btr Studs

2x4 & 2x6 92⁵/₈", 96", 104 ⁵/₈", 116⁵/₈", 120" KD DF #2&Btr Premium/#1

2x4 & 2x6, 8' - 20' 2x8, 2x10 & 2x12, 8' - 20'

KD DF #2&Btr Premium/#1 Studs/ NPS 2x4 & 2x6 8' - 20' 92⁵/₈", 96", 104 ⁵/₄", 116⁵/₄", 120"

KD DF #2&Btr Longs

2X8 22', 24', 26' 2X10 22', 24', 26', 28' 2X12 22', 24', 26', 28'

PANEL PRODUCTS

OSB

Weyerhaeuser

7/16" - 4x8, 4x9 1/2" & 5%" - 4x8 3/4" & 5%" T&G - 4x8



Weyerhaeuser Edge 5%", 3/4" Weyerhaeuser Edge Gold 3/4", 7/8", 11/8" Weyerhaeuser Diamond 3/4"

SYP Plywoods

CDX 3/8", 1/2" 4 Ply, 5/8", 3/4", 3/4" T&G UL BBOES Plyform 5/8", 3/4" Premium T1-11 8" OC 3/8" & 5/8"

Fir Plywood

CDX 3/8", 1/2", 5/8", 3/4" 3/4" T&G UL 11/8" ACX 1/4", 3/8", 1/2", 5/8", 3/4" BXB SE UL 3/8", 1/2", 5/8", 3/4" AB Marine 1/2" & 3/4", MDO 1-Side Primed 1-Side 3/8", 1/2", 3/4" MDO 2-Side Primed 2-Sides 1/2", 3/4" Premium %" T-111 8" 0C

elex

Selex ACX 1/4", 3/8", 1/2", 5/8", 3/4" Deluxe Beaded 2" OC 3/8" Select Beaded 2" OC 3/8"

Import Pine

9mm, 12mm, 15mm, 18mm

PRODUCT OFFERING EASTON DISTRIBUTION CENTER

SPECIALTY PANELS

Hardwood Plywood

Birch ¹/₂", ³/₄" C3 Domestic Import Birch - 18mm C2

Composite Panels

UltraLite MDF - 5.5, 12, 18 & 25 (mm)

WESTERN RED CEDAR

Check for availability Siding & Paneling – FJ Bevel, Solid Bevel, T&G Clear Dimension, Timbers & Balusters Clear Decking Knotty Boards ⁷/₈" KD Knotty Decking & Posts Knotty S4S Dimension Knotty Beams & Timbers 10/10 Undercourse - EWC

DECKING AND RAILING

TAM-RAIL

EverGrain Decking & Railing Classic Color Collection Envision Composite Lumber Railing Accessories

TAM-Rail & Marquee Railing Systems

Straight Rail Kits, Stair Rail Kits, Post Kits Post Sleeves & Accessories

Starborn Deck Screws

Color Matching Screws for Tamko Evergrain & Envision Decking

Genuine Mahogany Decking

5/4×4, 5/4×6, 5/4x12 1×4, 1×6, 1×8, 1x10, 1x12 2×2, 2×4, 2×6 4×4

FORTRESS

AL13 Aluminum Railing AL13 Home Aluminum Railing Fe26 Iron Railing Panels and Balusters **Ask about our railing accessories**



EVOLUTION Steel deck framing-evolved

SIDING AND TRIM

Siding & Interior Accents

ghostwöööb

Montana Ghost Wood® Reclaimed Wood Alternative: Bannack Brown & Silver City Ship Lap Square Edge



Absolute Post[™] Real Post[™] Traditional Soffit[™] Fine Line Soffit[™] Rustic Series[™] Shiplap

OTHER DISTRIBUTED PRODUCTS

Foundation Products

Rebar Grade 40 - #3, #4, #5 Grade 60 - #3, #4, #5, #6, #7, #8 Grade 40 and 60 *depending on availability:* 18", 2', 4' Lengths - #4

10' Lengths - #3, #4, #5

Wire Mesh Rolls & Sheets 6x6 10/10 - 5x150' (9/bundle) 6x6 10/10 - 5x10 mats 6x6 10/10 - 42x84 mats 16-Gauge Import Tie Wire 3.5# Coils (960 coils/pallet)

Concrete Form Panels

¹/₂" HD0 DF 100/30 5/8" HD0 DF 100/30 ³/₄" HD0 DF 100/30 ³/₄" BB0ES DF 7-ply * **All 4'x8' Domestic Full-Thick panels***

Kissner Ice Melt Products



Ice Melt Solar Salt Available in direct truckload quantities

INSULATION & WEATHERIZATION

Styrofoam

Check for Availability DuPont® WeatherMate Housewrap DuPont® Styrofoam® Duramate Plus DuPont® Styrofoam® Residential Sheathing DuPont® Styrofoam® Blue Board DuPont® TUFF-R Insulation DuPont® Thermax DuPont® Sill Seal DuPont® Tape - WEATHERMATE®

INSULATION & WEATHERIZATION - CONT'D



RexWrap Housewrap Other Alpha ProTech products available through special order

Boards and Pattern Stock

Check for availability

Eastern White Pine 1x4 through 1x12 Random Length Units 6' - 16' Standard, Premium S4S, S1S2E Pattern Stock

Russian Pine 1x6 E&CB WP4 8', 12', 16' **Radiata Pine Primed Finger Joint Edge** 1x4 - 1x12, 16' 5/4x4 - 5/4x12, 16' 1x6 & 1x8 T&G ECB/WP-4, 16'

Easton Distribution Center 4225 Braden Blvd. East Easton, PA 18040





PRODUCT OFFERING TEXAS | HOUSTON DISTRIBUTION CENTER TOLL-FREE 800.392.6354 | 281.931.1722



TRUS JOIST ENGINEERED LUMBER PRODUCTS

Trus Joist "

TJI[®] Joists

Some depths may be special order

 $\begin{array}{l} TJI^{\circledast} \ 110 - 9 \ 2'' \ to \ 14'' \\ TJI^{\circledast} \ 210 - 9 \ 2'' \ to \ 16'' \\ TJI^{\circledast} \ 230 - 9 \ 2'' \ to \ 16'' \\ TJI^{\circledast} \ 360 - 11 \ 20'' \ to \ 20'' \\ TJI^{\circledast} \ 560 - 11 \ 20'' \ to \ 20'' \end{array}$

TimberStrand[®] LSL 1.55E Beams & Rim Board

Some depths may be special order 13/4" in depths from 91/2" to 16" 31/2" in depths from 91/2" to 16"

TimberStrand[®] LSL 1.3E

Some depths may be special order Rim Board 1%" and 1%" in depths from 11%" to 18"

Headers $3\frac{1}{2}$ " in depths from $4\frac{3}{8}$ " to 14"

TimberStrand[®] LSL Wall Framing

2x4, 2x6 (1.3E) 2x8 (1.5E)

TimberStrand[®] StrandGuard[™] LSL 1.3E Treated Sill Plate

2x4, 2x6

Microllam[®] LVL 2.0E Headers & Beams

Parallam[®] PSL 1.8E Columns

3½"x3½", 3½"x5¼", 3½"x7" 5¼"x5¼", 5¼"x7" 7"x7"

Parallam[®] PSL 2.0E Headers & Beams

Some depths may be special order $3\frac{1}{2}$ " in depths from $9\frac{1}{4}$ " to 18" $5\frac{1}{4}$ " in depths from $9\frac{1}{4}$ " to 18" 7" in depths from $9\frac{1}{4}$ " to 18"

OTHER STRUCTURAL PRODUCTS

Engineered Wood Panels

Sheathing - 7/16" & 19/32"



Weyerhaeuser Edge™ T&G panels – ²³/₃₂" Weyerhaeuser Edge Gold™ T&G panels – ²³/₃₂" & 1½" Radiant barrier sheathing – ⁷/₁₆"

LP Techshield OSB – ⁷/₁₆" Martco OSB

Glulam Products



Glulam beams, architectural grade – $3^{1/2}"x9"$ - $18";\,5^{1/2}"x11^{7_8}"-24";\,6^{3/4}"x24"$ Glulam Headers

Dimensional Lumber

2x4-2x12 8'-20' #2 SYP 2x4-2x6 8'-20' #2 SPF 2x6-2x12 22'-28' LLGDF 2x4 & 2x6 92-5/8, 104-5/8, 116-5/8 DDF

FRAMER SERIES[™] LUMBER (SYP)



2x4 - 2x12

WESTERN RED CEDAR

Siding & Paneling

1x8 8'-20' Rustic Channel 1x10 8'-20' Rustic Channel 1x6 8'-20' T&G 1x2 8'-16' S1S2E 1x4-1x12-8'-20' S1S2E

Appearance Grade Decking

2x6-8'-20' 2-face S4S

Appearance Grade S4S Dimension

⁵/₄x6 - 8'-20' Std&Btr S4S 2x4-8-20' Std&Btr S4S

Appearance Grade Rough Dimension 2x2-2x12-8'-20' Perf Rough

Appearance Grade Timbers


4x4 -- 8x12 10x10 & 12x12 - **Call for sizes**

SIDING & TRIM

James Hardie



Primed and ColorPlus® Products HardiePanel® HardieSoffit® HardieTrim® HardieBacker® Tile Backer



PRODUCT OFFERING TEXAS | HOUSTON

Siding & Interior Accents

ghost wood

Montana Ghost Wood[®] Reclaimed Wood Alternative: Bannack Brown & Silver City

Ship Lap

Square Edge

Woodtone Trim



RealTrim Treated RealSoffit Wall & Ceiling Collection

Traditional, Fineline, Shiplap, Circlesawn & Beaded

RusticSeries prefinished fiber cement siding products

RealPost

AbsolutePost

INSULATION & WEATHERIZATION

Styrofoam

DuPont® Styrofoam® Duramate Plus DuPont® Styrofoam® Residential Sheathing DuPont® Sill Seal DuPont® WeatherMate Housewrap DuPont® Tape

BUILD STRONG *Special Order

Thermo-ply[®] Structural Sheathing Green, Red, Blue Ox Styrofoam IS[™] Panels 4x8 - ¹⁄₂" 4x9 - ¹⁄₂" 4x10 - ¹⁄₂" Ox Seam Tape

SOUND CONTROL

HSMASOTE ^s Homasote 440 SoundBarrier (R) Homasote Expansion Joint

FOUNDATION PRODUCTS

Wire mesh – rolls and mats Rebar

PVC & COMPOSITE DECKING

TimberTech[®]

TimberTech AZEK® Vintage Collection® TimberTech AZEK® Landmark Collection™ TimberTech AZEK® Harvest Collection® TimberTech PRO® Legacy Collection TimberTech PRO® Reserve Collection TimberTech PRO® Terrain Collection® TimberTech EDGE® Prime+ Collection®

Railing

Classic Composite Series Impression Rail Express®

Fasteners

CONCEALoc® Hidden Fasteners FUSIONLoc® Hidden Fasteners TOPLoc® Fascia Fasteners Cortex® Fasteners SIDELoc® Fasteners EdgeLoc® Fasteners

BOARDS & PATTERN STOCK

Southern Yellow Pine Boards -1x4 & 1x6 C Grade 1x4-1x12 D Grade 1x4-1x12 #2 1x4 #3 Southern Yellow Pine Pattern -1x4 Flooring 5/8x4 Beaded Ceiling 1x6 #105, #116, #117, #122, Bevel, #122/116, SE CM 1x6 Beaded 1x8 #105 and shiplap 1x10 #139 2x6 CM 2x6 & 2x8 Log Cabin 1x6 -16' #2 Euro SPF Edge & Center Bead/WP4 (Reversible) T&G

Southern Pine Panel Products PRS $1\frac{1}{32}$, $1\frac{5}{32}$, $1\frac{9}{32}$, $2\frac{3}{32}$ BC $\frac{1}{4}$, $1\frac{1}{32}$, $1\frac{5}{32}$, $1\frac{9}{32}$, $2\frac{3}{32}$ Sturdi floor - $2\frac{3}{32}$ & $1\frac{1}{8}$

CONTACT US

Houston Distribution Center

8503 Golden Spike Lane Houston, TX 77086 Toll-free: 800.392.6354 Local: 281.931.1722





PRODUCT OFFERING

JACKSONVILLE DISTRIBUTION CENTER TO ORDER: 800.342.5955 | FAX: 904.783.3854

WORLD-CLASS DISTRIBUTION SINCE 1921

TRUS JOIST ENGINEERED LUMBER PRODUCTS

Trus Joist

TJI[®] Joists TJI[®] 210 - $9\frac{1}{2}$ " to 16" TJI[®] 230 - 16" TJI[®] 360 - $11\frac{1}{3}$ " to 20" TJI[®] 560 - $11\frac{1}{3}$ " to 20"

TimberStrand[®] LSL 1.55E Beam

1 $\frac{3}{4}$ " in depths 11%" to 16" 3 $\frac{1}{2}$ " in depths from 9 $\frac{1}{2}$ " to 16"

TimberStrand[®] LSL 1.3E

Rim Board

 $1\frac{1}{8}$ in depths from $11\frac{7}{8}$ to 18 $1\frac{7}{8}$ in depths from $9\frac{1}{2}$ to 16

TimberStrand[®] LSL Wall Framing

2x4, 2x6 (1.3E) Bright 2x4, 2x6 (1.3E) Strandguard (Treated) 2x8 (1.5E)

Microllam[®] LVL 1.9E Headers & Beams

 1^{3} /4" in depths from 5^{1} /2" to 24"

Parallam[®] PSL 2.0E Headers & Beams

 $3\frac{1}{2}$ " in depths from $9\frac{1}{2}$ " to 18" $5\frac{1}{4}$ " in depths from $9\frac{1}{2}$ " to 18"

Parallam[®] PSL 1.8E Columns

3½"x3½", 3½"x5¼", 3½"x7" 5¼"x5¼", 5¼"x7" 7"x7"

Parallam[®] Plus Treated PSL

Beams CA

 $3\frac{1}{2}$ " in depths from $9\frac{1}{4}$ " to 16" $5\frac{1}{4}$ " in depths from $9\frac{1}{4}$ " to 16"

Columns CCA

5¼"x5¼" 7"x7"

SIDING & TRIM

JamesHardie

Largest James Hardie Distributor in the Southeast stocking every SKU available

Special Order James Hardie's Dream Collection & Woodtone RusticSeries coating with James Hardie substrate

ECHON

PVC Trim $4/4 \times 4'$, 6', 8', 10', 12' $5/4 \times 4'$, 6', 8', 10', 12' Corner Board $5/4 \times 4'$, 6', 20' PVC Sheets $3/4" \times 4' \times 8'$ $1/2" \times 4' \times 8'$ $1' \times 4' \times 8'$ PVC Moulding: Crown Moulding $11/16" \times 4\frac{5}{8}" \times 16'$ Crown Moulding $9/16" \times 3\frac{5}{8}" \times 16'$ Brick Moulding $1\frac{1}{4}" \times 2" \times 17'$

16' Smooth Select & Reversible Composite Trim 4/4" x 2", 4", 5", 6", 8", 10", 16" 5/4" x 2", 3", 4", 5", 6", 8", 10", 12", 16"



Exclusive Stocking Distributor Stocking the 40 most popular SKUs Special Order available for all Tamlyn Trim products

DECKING & RAILING

Composite Decking

Available in 12', 16', 20' lengths

- EverGrain Classic 1x6, 2X6, Skirt Board Cape Cod Grey, RedWood, Weathered Wood
- Premium Ridge 1x6 Black Walnut, Gunstock, Vintage Oak
- Classic Ridge 1x6
 - Cape Cod Grey & Weathered Wood

Railing & Fasteners

TAM-RAIL Railing Special Order Stainless Steel Colormatch Screws

BOARDS & PATTERN STOCK



1x6 – 12' FineLine/Nickel Gap 1x6 – 12' T&G V-Groove Available in 10 semi-transparent, prestained color options

WESTON WOOD SOLUTIONS

16' Finger-Joint Primed Radiata Pine 21/32" & 23/32" (2"–12") also 4" 17' 5/4" x 4" & 6" 16' Reversible Prime Pattern

23/32 1x6 Center Bead/T&G V-Joint REV 5/8x6 Nickel Gap/ T&G V-Joint REV


5/8x8 Nickel Gap/ T&G V-Joint REV

Euro Spruce Boards

1x4 - 1x12 #2

Pine Pattern Boards

1x6 #2 & D Grade Pattern 105 & 122 1x8 D Grade Pattern 105 & 122 1x4 D Beaded Ceiling 1x4 D T & G Flooring 1x4 #2 Pine Boards 1x6 10'-16' C & BTR. Pattern 122



PRODUCT OFFERING JACKSONVILLE DISTRIBUTION CENTER

PANEL PRODUCTS

CDX ³/₈", ¹/₂", ⁵/₈", ³/₄" P.T. Plywood ¹/₂" & ³/₄" 3/4 T&G U/L Sturdifloor BCX Domestic Pine - 1/4" to 3/4" Premium R/S No Groove Siding -³/8" & ⁵/8 Premium T1-11 4" & 8" OC - 5/8" Premium RB&B 12" OC - 5/8" 3/8 T 1-11 4" OC

Radiant Barrier Sheathing

OSB Radiant Barrier Sheathing SolarPly[™] CDX

WEYERHAEUSER OSB

Weyerhaeuser Weyerhaeuser EDGE

Diamond[®] Premium Panels Edge Gold[™] Panels Edge[™] Green Panels SturdiStep[™] Treads

Commodity OSB

7/16, 15/32, 5/8 7/16 Cut to Size/Oversize

STRUCTURAL LUMBER

Framer Series Lumber

A Weyerhaeuser FRAMER SERIES® 2x4, 2x6 10-16 2x4, 2x6 104 ⁵/₈", 116 ⁵/₈"

Call for Wider Widths

SYP Lumber

#2 2x4 - 2x12 Dimension 24' available SYP #2 2x6 - 2x12

Spruce Dimension Lumber

SPF Pre-Cut #2 92 5/8", 104 5/8", 116 %" #2 2x4, 2x6 8'-16'

INSULATED PRODUCTS

homeGUARD

DXS

ThermoPly RED Accessories available with quick turn around (Tape, Flashing, Sealant)

Housewrap 9'x150' - 55 Rolls/Unit

WESTERN RED CEDAR

CEDARONE

Siding - Bevel, Channel, T&G Knotty Boards Knotty Rough Dimension & Timbers Shakes & Shingles Eastern White Shim Shingles

S4S Cedar Timbers & Dimension Available as Special Order

FOUNDATION PRODUCTS

Rebar 20' Grade 40 #3, #4, #5 Grade 60 #4, #5, #6 Wire Mesh (5 x 150) Out of Warehouse, Direct Trucks, & Special Order Available

HardiPlank' Lap Siding Coverage Chart* (number of planks)							
Coverage Area Plank Width (in.)							
(square feet)	Width (in.) Exposure (in.)	5.25 4	6.25 5	7.25 6	8.25 7	9.25 8	12 10.75
100		25	20	17	14	13	9
500		125	100	83	71	63	47
1000		250	200	167	143	125	93
1500		375	300	250	214	188	140
2000		500	400	333	286	250	186
2500		625	500	417	357	313	233
3000		750	600	500	429	375	279

*The estimation methods in this section are meant as a guide. Neither Weyerhaeuser, nor James Hardie assume responsibility for over or under ordering of product. Coverage chart does not include waste.

Jacksonville Distribution Center

6831 Highway Avenue			
Jacksonville, FL 32254			
Toll-free800.342.5955			
Local			
Fax904.783.3854			
weverhaeuser.com/distribution			

Inside Sales Team

Karen Paolillo......904.527.5419 Susan Shaw......904.527.5422 David Zimmermann...904.527.5416 Anthony Saladino......904.527.5409 **Panel/Lumber Sales** David Jennings......904.527.5411 **TrusJoist EWP Territory Manager** John Frost......407.466.1319 john.frost@weyerhaeuser.com

Outcide Sales Team

outside Sales lear				
Scott Aslinger	904.424.6757			
Mike Leckwatch	239.600.1408			
Mike Smith	904.226.3636			
Terri Tanner	904.629.3531			
Management Team				
Chris Oehler (GM)	904.535.5040			
Ed Baker (Sales)	904.527.5417			
Matt Kettler (Ops)	904.527.5407			



Weyerhaeuser PRODUCT OFFERING

SOUTHWEST REGION PHOENIX DISTRIBUTION CENTER TOLL-FREE 800.283.5678 | FAX 602.278.6671

WORLD-CLASS DISTRIBUTION SINCE 1921

TRUS JOIST ENGINEERED LUMBER PRODUCTS



TJI[®] Joists

 $\begin{array}{l} \text{TJI}^{\circledast} \ 110 - 9 \ 2 ^{\prime } \ \text{to} \ 11 \ 3 ^{\prime } \\ \text{TJI}^{\circledast} \ 210 - 9 \ 2 ^{\prime } \ \text{to} \ 16 ^{\prime } \\ \text{TJI}^{\circledast} \ 230 - 9 \ 2 ^{\prime } \ \text{to} \ 16 ^{\prime } \\ \text{TJI}^{\circledast} \ 360 - 11 \ 3 ^{\prime } \ \text{to} \ 18 ^{\prime } \\ \text{TJI}^{\circledast} \ 560 - 11 \ 3 ^{\prime } \ \text{to} \ 20 ^{\prime } \end{array}$

TimberStrand[®] LSL 1.55E Beams & Rim Board

 $1^3\!\!\!/4"$ in depths from $9^1\!\!/_2"$ to 16" $3^1\!\!/_2"$ in depths from $9^1\!\!/_2"$ to 16"

TimberStrand[®] LSL 1.3E

Rim Board 1¼" in depths from 9½" to 20" 1½"x11%" 1¼8 available in 16' only

Headers 3½" in depths from 3½" to 9½"

TimberStrand[®] LSL Wall Framing (1.6E)

2x4, 2x6 - 16', 20', 22', 24', 30', 32'

Weyerhaeuser LSL Concrete Edge Form

1¼"x3½", 1¼"x5½", 1¼"x7¼", 1¼"x8", 1¼"x9½", 1¼"x11%", 1¼"x14", 1¼"x16"

Microllam[®] LVL 2.0E Headers & Beams

 $1\frac{3}{4}$ " in depths from $5\frac{1}{2}$ " to 18"

Parallam[®] PSL 2.2E Headers & Beams 3½" in depths 9½", 11%", 14", 16", 18" 5¼" in depths 9½", 11%", 14", 16", 18" 7" in depths 9½", 11%", 16", 18"

Parallam[®] PSL 1.8E Columns

3½"x3½", 3½"x5¼" 5¼"x5¼", 5¼"x7"

INTEGRATED SERVICES

Joist placement plans Design consultation Technical support Field Support

OTHER STRUCTURAL PRODUCTS



Weyerhaeuser Edge Gold - 3/4" TG, 7/8" TG, & 1-1/8" TG

Weyerhaeuser Sheathing 7/16" to 23/32" Weyerhaeuser SturdiStep® 1"x11.5"x12" LP® TechShield®

Glulam Products

 $3\frac{1}{2}$ " in depths from 6" to $19\frac{1}{2}$ " $5\frac{1}{2}$ " in depths from 6" to 24" $6\frac{3}{4}$ " in depths from 9" to 24" Glulam beams – architectural grade $3\frac{1}{8}$ " in depths from 6" to $19\frac{1}{2}$ " $5\frac{1}{8}$ " in depths from 7 $\frac{1}{2}$ " to 24"

OTHER DISTRIBUTED PRODUCTS

Connectors

Simpson Strong Tie® connectors

Special Order

Dimensional Lumber

Green Doug Fir, 2/BTR 2x4, 2x6, 2x8, 2x10, 2x12 in lengths from 8' to 20'


#2 KDDF 2x4x92 5% 2x4x104 5% 2x4x116 5% #2 Green Doug Fir Studs 2x4x92 ¼, 104 ¼, 116 ¼ 2x6x92 ¼, 104 ¼, 116 ¼

Call for Availability

Insulation Products



THERMO-PLY® Red - 0.113 - 1/8" thick 4x8, 4x9, 4x10 THERMO-PLY® Green - 0.078 - 1/16" thick 4x8, 4x9



PRODUCT OFFERING SOUTHWEST REGION | PHOENIX DISTRIBUTION CENTER

Insulation Products - Cont'd

Fortifiber Products Moistop PF Flash 6"x300' FortiFlash 25Mil 6"x75' & 9"x75' Bldg Paper 1P 324SF, 240SF 60 Min Grtstp for 6" & 8" Walls

Steel Products

Construction stakes 18", 24", 36" only Steel: round and flat Wire mesh – rolls and mats Mini mats Cut rebar – 1' - 10' Rebar – 20' - 60' 4" & 8" Masonary ladder Stucco netting Tie wire Homex® expansion joint Weyerhaeuser Concrete Edge Form Pencil Rod

Other Building Products

Blue Ridge Fiberboard Products Soundstep[®]

ROOFING PRODUCTS



Rexsynfelt 48"x250' Techno 5B 48"x250' RexWrap Housewrap 9'x150' Rex Fortis Housewrap 9'x150' Rex Seam Tape 3"x165'

SIDING AND TRIM



Siding & Trim Siding accessories ValuForm

DECKING & RAILING



TimberTech AZEK Decking Vintage Collection TimberTech PRO Decking Terrain Collection Legacy Collection Reserve Collection TimberTech EDGE Decking Premier Collection Prime Collection Fasteners Conceloc Sideloc Cortex

FORTRESS

Fortress Railing Products Fe26 Iron Railing Al13 Aluminum Railing Cable Railing Panel System

CONTACT US

Phoenix Distribution Center

1431 S. 43rd Ave. Phoenix, AZ 85009 Toll-free: 800.283.5678 Fax: 602.278.6671 PHXDCSales@weyerhaeuser.com





PRODUCT OFFERING

RICHMOND DISTRIBUTION CENTER TO ORDER: 800.552.7710 | FAX: 804.236.5521 DISTRIBUTION

WORLD-CLASS DISTRIBUTION SINCE 1921

TRUS JOIST ENGINEERED LUMBER PRODUCTS



Weverhaeuser

TJI[®] Joists

TJI[®] 210 - 9¹/₂", 11⁷/₈", 14", 16" TJI[®] 230 - 91/2" to 16" TJI[®] 360 - 11⁷/₈" to 16" TJI[®] 560 - 11⁷/₈" to 16"

TimberStrand[®] LSL 1.55E **Beams & Rim Board**

31/2" x 91/2"

TimberStrand[®] LSL 1.3E

Rim Board

11/4" in depths from 91/2" to 20" $1\frac{1}{8}$ " in depths from $9\frac{1}{2}$ " to 16"

TimberStrand[®] LSL Wall Framing

2x4 8', 10', 12', 16', 20', 24', 104-⁵/₈, 116-⁵/₈

2x6 10', 12', 16', 20', 24', 104-5/8 116-5/8

Microllam[®] LVL 1.9E **Headers & Beams**

1³/₄" in depths from 9¹/₄" to 24"

Parallam[®] PSL 2.0E Headers & Beams 31/2" in depths from 91/4" to 18"

51/4" in depths from 91/4" to 18" 7" in depths from 11%" to 18"

Parallam[®] PSL 1.8E Columns

31/2"x31/2". 31/2"x7" 5¼"x5¼". 5¼"x7" 7"x7"

Parallam[®] Plus Treated PSL

Beams CA $3\frac{1}{2}$ " in depths from $9\frac{1}{4}$ " to 16" $5\frac{1}{4}$ in depths from $9\frac{1}{4}$ to 16" **Columns CCA**

5¼"x5¼"

7"x7"

BOARDS & PATTERN STOCK



Euro Spruce Boards 1x4 - 1x12 Radiata Primed EGFJ Pine Boards 1x4, 6, 8, 10, 12-16' Only

STRUCTURAL PRODUCTS

SYP Lumber

A Weyerhaeuser



Framer Series[™] Lumber **Dimension & Pre-cut** Weyerhaeuser #1 & #2 Pro Series Lumber

Spruce Dimensional Lumber

Spruce Studs 2x4 & 2x6 R/L

Long Length Lumber

FJ Spruce

PANEL PRODUCTS

OSB

Weyerhaeuser



Diamond[™] panels Edge Gold[™] panels Edge™ T&G panels

Weyerhaeuser

STURDI STEP

SturdiStep™ treads Special Order 7/16" 8', 9', 10' **OSB** Sheathing

Plywood

CDX 3/8", 1/2", 5/8", 3/4" U/L TG 3/4"

PANEL PRODUCTS, CONT'D



ACX Panels (4x8) - 1/4" to 3/4" 11/32 2" OC Deluxe Beaded Premium T1-11 8" OC - 5/8"

Specialty Panel Products BB O&ES SYP Plyform - 3/4" Roseburg Marine ABX 3/4" AC Fir 1/2", 5/8", 3/4"

TREATED PRODUCTS



Pressure Treated Laminated Columns

DCA - 4x4x10; 6x6x10, 12; 8x8x10, 12; 10x10x10, 12

Pressure Treated Plywood DCA

1/2", 5/8", 3/4"

Porch Flooring DCA

⁵⁄₄"x4x10, 12, 16

Decking KDAT Premium Red 5/4 x 6: - 12'-16' Culpeper Clear 2x4-16 / 2x6-16' Culpeper Clear Plus 2x6-16' Culpeper Prodigy EE C-Face 2x6-16'


Premium Treated DCA-C

Above Ground Select Grade 2x4 & 2x6x 10'-16' Ground Contact #1 KDAT 2x8; 2x10 & 2x12 - 16' only

Fire-Treated Lumber & Plywood

FlamePR@

Lumber - 2"x4", 2"x6", 2"x8" - 10', 12', 16' 2"x10", 2"x12" - 16' only Plywood $-\frac{1}{2}$ ", $\frac{3}{4}$ "



PRODUCT OFFERING RICHMOND DISTRIBUTION CENTER

James Hardie Products

JamesHardie

James Hardie[®] Primed HardiePlank[®] Lap Siding HardieShingle[®] HardiePanel[®] HardieTrim[®] HardieSoffit[®] Artisan[®] HardieWrap[®] HardieBacker[®] ColorPlus[®]Technology Statement Collection^{® -} Full Line! Dream Collection[™]

OTHER DISTRIBUTED PRODUCTS

Insulation

Styrofoam.

DuPont[®] Styrofoam[®] Residential Sheathing DuPont[®] Styrofoam[®] Blue Board Thermax DuPont[®] WeatherMate[®] Housewrap DuPont[®] Tape OX SI Strong (Structural Insulated Sheathing) OX Thermoply Green & Red **Call for custom size availability**

Housewrap



REX Wrap HouseWrap 9'x150' Bluebond Tape 3"x330 Storm Roof (Tarp on a roll) **Special Order** Lumber Wrap **Special Order** Synfelt Underlayment **Special Order**

Foundation Products

Wire Mesh 6/6, 10/10 5'x150' (9 rolls/bdl.) 5'x10' sheets

Foundation Products Cont'd

NUCOR

Rebar Available in 10' and 20' Grade 40 - #3, #4, #5 Grade 60 - #3, #4, #5

DECKING & RAILING

EverGrain ClassicComposite Envision Grooved & Square Edge

TAM-RAIL

Straight Rail Kits Stair Rail Kits Post Kits Post Sleeves Accessories

STARBORN

Color Matching Screws for Tamko Evergrain[®] & Envision[®] deck colors

FORTRESS - RAILING PRODUCTS -

AI13 Fe26

CONTACT US

Mid-Atlantic Area Sales Office 800.552.7710 phone 804.236.5521 fax

Richmond Distribution Center

4322 Sarellen Road Richmond, VA 23231

Inside Sales Team

Outside Sales Team

Ace Eanes......540.810.6753 David Walls.....757.618.0881 Raymond Wilson....443.240.7959

Commodity Lumber Sales Paul Bryant......252.412.5837

Commodity/Specialty Panel Sales John Lincoln......717.468.1440




A Weyerhaeuser

PRODUCT OFFERING

INTERMOUNTAIN REGION | SALT LAKE CITY TOLL-FREE: 800.283.9663

LOCAL: 801.972.5525



WORLD-CLASS DISTRIBUTION SINCE 1921

TRUS JOIST ENGINEERED LUMBER PRODUCTSTJI® Joists



TJI Joists

Special orders available TJI[®] 210 - 9¹/₂" to 14" TJI[®] 360 - 11⁷/₈" to 16" TJI[®] 560 - 11⁷/₈" to 16"

Trus Joist[®] Rim Board

11/4" in depths from 91/2" to 16"

TimberStrand[®] LSL Beams & Headers

Beams 1³/₄" in depths from 9¹/₂" to 14" (1.55E) **Headers**

31/2"x51/2" (1.3E)

TimberStrand[®] LSL Wall Framing

2x4, 2x6 (1.3E) 2x8 (1.5E)

Microllam[®] LVL 2.0E **Headers & Beams**

1³/₄" in depths from 5¹/₂" to 20"

Parallam[®] PSL 2.2E Headers & Beams 31/2" in depths from 91/2" to 16" 51/4" in depths from 91/2" to 18" 7" in depths from 91/2" to 18" 7" in depths 11 7/8" to 18"

Parallam[®] PSL 1.8E Columns

3¹/₂"x3¹/₂", 3¹/₂"x5¹/₄", 3¹/₂"x7" 5¼"x5¼", 5¼"x7" 7"x7"

LUMBER

- #2&Btr KD Doug-Fir 2x4, 2x6, 2x8, 2x10, 2x12
- #2&Btr KD Doug-Fir PET Studs -2x4, 2x6

Premium Grade Furring Strips -1x2, 2x2

TREATED LUMBER

pro'wood

#1 SYP 2x4 in 12', 16' #1 SYP 2x6 in 12', 16' #1 SYP 2x8 in 12', 16' #1 SYP 2x10 in 12', 16', 20' #1 SYP 2x12 in 12', 16', 20' #2 SYP 4x4 in 8', 10', 12' #2 SYP 6x6 in 10', 12', 16' Borate Sill Plate in 2x4-16', 2x6-16'

DOUG-FIR TIMBERS

Closeout on stock - Special orders available

#1&Btr FOHC Green Full Sawn Rough DF

- 2x4, 2x6, 2x8, 3x6, 3x8, 3x10, 3x12, 4x6, 4x8, 4x10, 4x12, 6x6, 6x8, 6x10, 6x12, 8x8, 8x10, - in 12', 16', 20'
- 4x14, 4x16, 6x14, 6x16, 8x14, 8x16 in 16', 20'

8x12, 10x10, 12x12 - in 12', 16', 20', 24'

#1&Btr FOHC S4S Kiln Dried DF

4x4, 4x6, 6x6 - in 10', 12', 16', 20

#2&Btr S4S Green DF 4x4, 4x6, 6x6 - in 8', 10', 12', 16'

INLAND RED CEDAR

S1S2E 1x & 2x cedar in 4", 6", 8", 10", 12" in 8'-16' lengths

1x6 T&G Siding available in V-Groove and Fine Line

1x6 Fine Line 24 Grit T&G

1x8 T&G Fine Line

1x8 T&G Fine Line 24 Grit

2x4-2x12 Full Rough Cedar

WESTERN RED CEDAR

WRC Timbers Premium Appearance Rough Green 4x4 - 8', 10', 12' 4x6 - 8', 10', 12' 6x6 - 12', 16

PINE BOARDS

#2 SRB HT SE - 1x4. 1x6. 1x8. 1x10.1x12 in 8'. 10'. 12'. 16'

#2 SRB HT T&G - 1x6 in 8', 10', 12', 14, 16'

#2 SRB T&G - 1x8 in 12', 16'

1x6 T&G Blue Stain Pine

IFG Gold PPLP HT SE in place of #2 SRB HT SE

IFG GOLD PPLP T&G in place of #2 SRB HT T&G

SIDING & TRIM

James Hardie[®] Siding Products



Special orders available

Full Statement® Product Line HardiePlank[®] Select CedarMill Lap & Panel Products Dream[®] Collection - available as a special order Aspyre Collection Artisan Siding/Trim HardiePanel® HardieSoffit[®] HardieShingle[®] HardieBacker[®] Caulk, Tape, Housewrap & Accessories

Reclaimed Wood Alternative

ghosłwööb

Montana Ghost Wood Silver City & Bannack Brown Square Edge 1x4, 1x6 - Available in 8' & 12' Shiplap 1x6, 1x8 - Available in 12' & 16' Shiplap 1x6 - 8' & 12' Blackfoot & Ruby Red

Square Edge 1x8 - 8' Silver City & Bannack Brown

PRODUCT OFFERING INTERMOUNTAIN REGION | SALT LAKE CITY

Specialty Texture Timber

1x6 T&G 1/8" Fine Line RS KD Spruce – Available in 12', 14', 16'

1x6 Center Match RS KD Spruce – Available in 12', 14', 16'

2x8 Hand Hewn KD Log Spruce Siding – Available in 12', 14', 16'

TruWood[®] Siding Products

TruWood Manufactured by Collins Products LLC

Check for Availability Collins TruWood[®] siding

AZEK Buildihg Products



AZEK Frontier Trim AZEK Crown Moulding & Casing AZEK PaintPro Trim Beadboard & Smooth Sheet Tongue & Groove WP4 Nickel Gap Tongue & Groove Shiplap

DECKING/RAILING PRODUCTS



TimberTech AZEK Decking Vintage Collection Harvest Collection Landmark Collection TimberTech PRO Decking Terrain Collection Legacy Collection TimberTech EDGE Decking Prime Collection DRYSAPCE® Kits & Components RadianceRail® Express Packs, Lighting & Accessories Impression Rail® Express Rail PRO-Tac Flashing & Joist Tape

DECKING/RAILING PRODUCTS CONT'D

Ø

rdi.

RDI[®] Railing Products Transform[®] Ourdoor Railing Avalon[®] Aluminum Railing Exalibur[®] Wrought Iron Railing

INSULATION



Owens Corning[®] Insulation

FOAMULAR® XPS Wall Sheathing

PROPINK[®] Wall Sheathing

NGK Foam Sheathing

GLULAM PRODUCTS

Rosboro Growing Today, Building Tomorrow.® Kest-Generation Eluism

Special order & custom glulams available

24F-V4 Arch Grade $3\frac{1}{2}$ " in depths from 7 $\frac{1}{2}$ " to 19 $\frac{1}{2}$ "

- 24F-V4 Arch Grade 5 ½" in depths from 7 ½" to 28 ½"
- 24F-V4 Arch Grade 6-3/4" in depths from 9" to 25 $\frac{1}{2}$ "
- 24F-V4 Arch Grade 8-3/4" in depths from 12" to 16-1/2"

Glulam columns available in 3 $^{1\!/}_{2"}$ x6" & 5 $^{1\!/}_{2"}$ x 5 $^{1\!/}_{2"}$

SOUND CONTROL

Homasote Products

FOUNDATION PRODUCTS

Cut to length rebar is now available – #3, #4, #5 Grade 60; cut 1' – 10'

Wire mesh – rolls and mats Cut rebar, Rebar, Rebar Rings Stucco netting Tie wire Homex® expansion joint Round steel stakes – 18", 24", 36" Bent bar 24x6 – 48x6

PLYWOOD

- 4x8 ACX fir material $1\!\!\!/_4$ ", $15\!\!\!/_{32}$ " and $23\!\!/_{32}$ " thicknesses
- 4x8 CDX material available in $^{11}\!\!\!/_{32}$ ", $^{15}\!\!\!/_{32}$ ", $^{19}\!\!\!/_{32}$ " and $^{23}\!\!\!/_{32}$ " thicknesses

OSB

Sheathing 7_{16} " – 9x4, 4x10 - 7_{16} "

Sheathing 7/16", 15/32", 19/32"

Weyerhaeuser Weyerhaeuser

Weyerhaeuser Edge™ T&G panels -²³/₃₂", ⁷/₈", 11/₈" - 4x8

Weyerhaeuser Edge Gold™ T&G panels – ²³⁄₃₂"

Stair treads – 1" 11- $\frac{1}{2}$ " x 12' Weyerhaeuser RBS $\frac{7}{16}$ " - 4x8

CONTACT US

Salt Lake City Distribution

2600 S. 600 W. Salt Lake City, UT 84115





PRODUCT OFFERING

TACOMA DISTRIBUTION CENTER TOLL-FREE: 800.346.9253

WORLD-CLASS DISTRIBUTION SINCE 1921

TRUS JOIST ENGINEERED **LUMBER PRODUCTS**



TJI[®] Joists TimberStrand® LSL Beams, Rimboard, Headers & Wall Framing Microllam[®] LVL Headers & Beams Parallam® PSL Headers, Beams & Columns

Engineered Wood Panels



Weyerhaeuser OSB Edge Panels Weyerhaeuser OSB Edge Gold Panels Weverhaeuser OSB Sheathing Radiant Barrier Sheathing

OTHER STRUCTURAL PRODUCTS & CONNECTORS

Dimension Lumber & Studs: Premium & #2&Btr KD Doug Fir Glulam Beams & Columns: Architectural, Custom, Treated

Strong-Wall[®] SB Shearwall



Strong-Wall Shearwalls Strong-Tie Hangers

PANELS



ACX Plywood HDO, MDO, BB O&ES

Sound Control

HIMASOTE

Homasote 440 SoundBarrier T&G Underlayment OSB T&G Floor Panels, Sheathing & Stair Treads

WESTERN RED CEDAR

Clear Siding & Paneling - Bevel, T&G Clear S1S2E Boards **Clear S4S Dimension** T&G Knotty S1S2E Boards - GRN, KD Knotty S1S2E Dimension - GRN, KD WFP Prestige TK Decking - 2x4, 2x6, 5/4x6 Knotty Posts & Timbers Primed Bevel, 1/2x6 FJ, 11/16x6, 11/16x8Primed Knotty Trim & Fascia - 1x2 - 2x12 Shakes & Shingles Fencing

PINE PRODUCTS



IDAHO FOREST

1x4-1x12 Premier Plus S4S 1x4-1x12 Classic S4S 1x6 Sterling T&G 2x6 SPF Select Deck T&G

ghostwood

Montana Ghost Wood®: 1x4 SE & 1x6 S/L

SIDING & TRIM




James Hardie® Fiber Cement : Siding, Trim & Moulding

AZEK Azek Trim & Moulding

TAMLYN Tamlyn Xtreme[®] Trim



SilvaStar SilvaTrim Primed Premium SPF Trim & Fascia



DECKING

TimberTech

TimberTech Azek/Pro/Edge Decking & Accessories Azek Composite & Aluminum Railing & Accessories

CONCRETE PRODUCTS

Rebar & Cut Rebar Steel Construction Stakes Wire Mesh - Rolls & Mats Tie Wire Expansion Joint/Form

WEATHERIZATION



Owens Corning® Foamular Insulation

Henru.

Fortifiber Wraps, Flashings & Papers

Titebond°

Titebond Sealants



REX Wrap Moisture Barriers Seaming Tape HardieWrap Bear Skin Joint Flashing Premium R/S No Groove Siding - 3/8" & 5/8 Premium RB&B 12" OC - 5/8"

FOUNDATION PRODUCTS

Grade 60 ~ #4, #5, #6

Full Truck and special order available Wire Mesh (5 x 150)

CONTACT US

Tacoma Distribution Center 3838 S. 74th Street Tacoma, WA 98409 Phone: 253.474.8888

